

Dr. Hemendra Prasad Barooah

1926 - 2013

... We continue to follow your work ethics & strive towards fulfillment your vision...



# CONTENTS

Corporate Information	01
Director's Report	03
Management Discussion & Analysis Report	10
Corporate Governance Report	14
Auditor's Certificate on Corporate Governance	27
Financial Statements (Stand-alone)	1
Auditor's Report	28
Balance Sheet	32
Profit and Loss Account	33
Notes to Accounts	34
Cash Flow Statement	52
Financial Statements (Consolidated)	1
Auditor's Report	53
Balance Sheet	55
Profit and Loss Account	56
Notes to Accounts	57
Cash Flow Statement	70
Statement of Subsidiary Company	71



#### **BOARD OF DIRECTORS**

Mrs. Anuradha Farley, Chairman Mr. Latifur Rahman Mr. P. K. Datta Mr. Basant Kumar Goswami Mr. Amit Chowdhuri Mr. Anjan Ghosh Mr. Rajkamal Bhuyan Mr. Somnath Chatterjee, Managing Director

# **AUDITORS**

P. K.Nandy & Associates Chartered Accountants

# BANKERS

United Bank of India State Bank of Hyderabad

# REGISTRAR & SHARE TRANSFER AGENT

MCS Share Transfer Agent Ltd. 12/1/5 Manohorpukur Road Ground Floor Kolkata - 700 026 Email : mcssta@rediffmail.com

#### **REGISTERED OFFICE**

Indu Bhawan Mahatma Gandhi Road Jorhat - 785 001 CIN : L01132AS1915PLC000200 E-mail : investorrelations@bandaltd.in Website : www.barooahs.com

# CORPORATE OFFICE

113, Park Street, 9th Floor Kolkata - 700 016 E-mail : investorrelations@bandaltd.in Website : www.barooahs.com



# **DIRECTORS' REPORT**

Your Directors are pleased to present the Annual Report together with the audited accounts of the company for the year ended March 31, 2014.

FINANCIAL RESULTS		( Rs. In lacs)
PARTICULARS	Year ended 31st March, 2014	Year ended 31st March, 2013
Profit before Depreciation And Interest	1918.77	1972.34
Less: Finance Charge	482.16	635.10
Profit after finance charge	1436.61	1337.24
Less: Depreciation	203.70	186.36
Profit before tax	1232.91	1150.88
Less: Provision for Tax		
Current Tax	210.00	230.00
Deferred Tax	30.82	37.86
Profit After Tax	992.09	883.02
APPROPRIATIONS		
Proposed Dividend	93.00	77.50
Corporate Dividend Tax	15.81	13.17
Amount carried to General Reserve	99.21	88.30
Balance carried to Balance Sheet	784.07	704.05

#### PERFORMANCE

This financial year recorded mixed fortune for the Indian Tea Industry. In terms of Crop, it was higher than previous year in all regions of the country but prices of tea in most auction centres however recorded some decline compared to previous year. Price differences between medium and quality teas had widened considerably, thereby confirming to the market preferences for quality teas.

Your company achieved operational revenue of Rs. 100.82 cr. from sale of tea this financial year as against Rs. 100.29 cr. for the previous year

ended on 31st March 2013. This being the highest turnover registered by the company till date and the gross revenue has touched a hundred crore mark for the second consecutive year. The profits of your company before providing for tax was stabilized at Rs.12.32 cr. as compared to the Rs. 11.51 cr. in the last financial year ended on 31st March 2013, although the quantity sold during the year at 54.37 lac kgs was lower compared to 55.06 lacs kgs sold during the previous year. The increased surplus was due to favourable price variances.



**B&A** Limited

#### OPERATIONS

The company registered higher crop at 56.77 lacs kgs. this year compared to 55.34 lacs kgs. during last financial year. While the company's own crop suffered marginally due to erratic weather conditions, the total quantum was marginally higher due to outsourcing of higher volume of bought leaf. However, crop loss was compensated with an increase in the tea prices in own leaf though this increase was not in magnitude with the previous year's increase. Average CTC price was lower in all auction centres compared to previous year. Markets were polarized at the top and bottom and top end blends fetched attractive price levels with virtually cent percent sales. Your company's tea fetched premium value over the auction averages throughout the year like earlier years. The average price realization for the company from sale of own leaf and bought leaf during the period was Rs. 185.41 per kg, as against Rs. 182.13 per kg, in the last year. These indicators support continued growth in the company inspite of adverse climatic conditions which prevailed during earlier part of the season. Also, effective control of costs at all levels including rationilsation of debt structure has offset the effect of unprecedented two times increase in wages and substantial increase in all input costs particularly in fertilizers and chemicals during the year and has resulted in overall higher operating cost by 50 paisa per kg compared to the previous year.

There has been a significant change in the climatic conditions in Assam due to erratic and untimely rainfall almost throughout the year which has adversely affected the crop. Your Directors are taking sustainable program to meet these challenges. The detailed analysis of your company's operations and industry vis-à-vis company's performance is covered under 'Management Discussion and Analysis Report'.

#### DIVIDEND

4

Your Board of Directors is pleased to recommend a dividend of 30 % on equity share capital of the company for the financial year 2013-14. The distribution of dividend will result in payout of Rs. 93 lacs excluding tax on dividend.

#### **FUTURE PROSPECTS**

Tea market is expected to remain strong in 2014 due to negative carry forward of old season stocks. Premium quality CTC teas will continue to fetch good prices and could reach new thresholds in the current season. The price trends in auctions specially for premium quality CTC teas are also encouraging. This is evident from the prices commanded by the company's teas over auction averages. The company is expected to strengthen its position in terms of revenue and liquidity in coming years barring unforeseen adverse weather conditions. Your Directors feel that better yield in the production and higher price realization by increasing quality will be key factors for sustainable growth.

#### CORPORATE SOCIAL RESPONSIBILITY

The company has constituted a three member committee of the Board under Chairmanship of Mr. P.K. Datta, an independent director to formulate a CSR policy and recommend expenditure within the ambit of activities as mandated in the Companies Act' 2013. The activities that will be undertaken by the Company in the current financial year on the recommendations made by the committee will be disclosed in the next annual report. However, the welfare policies already adopted by the Board and have been operational during the year are in the following domains-

• Health & Safety of Workforce and their family • Waste Management • Cultural • Environmental

The company has continued with its welfare activities by improving health, education and safety of its workforce and employees and to improve the standard of living in and around the tea estates. Medical care is provided to the work force through well equipped estate hospital. With the company's continued support Kamal Kumari National Award is being felicitated every year. Scholarships funded by Kamal Kumari Foundation were provided to meritorious students from North East.



#### FIXED DEPOSITS

3 deposit of Rs. 7, 24, 902/- remained unpaid as on 31st March, 2014.

#### DIRECTORS

With profound grief the Directors report the sad demise of Dr. Hemendra Prasad Barooah the Founder Chairman of the Company on 31st July 2013 at Bangkok and records the irreparable loss caused to the company and the tea feternity due to passing away of this Industry Stalwart.

During the year Mr. R.RoyChoudhury, Mr. Sudipto Sarkar, Directors and Mr. A.K. Sarma, Whole Time Director resigned from the Board. The Board places on record the valuable contributions made by them while in directorship and wishes them good health and success in their future endeavours.

Mrs. Anuradha Farley, elder daughter of Late Hemendra Prasad Barooah was introduced in the directorate as Additional Director and permanent Chairperson of the Board on 30th August 2013. She retires in the ensuing annual general meeting. Company has received proposal under section 160 of the Companies Act' 2013 to reappoint her as a Director.

By virtue of Section 255 of the previous Companies Act, 1956 and the Articles of Association of the company, Mr. B. K. Goswami and Mr. Latifur Rahman, retire by rotation at the ensuing annual general meeting. However they are appointed as independent directors in terms of section 149 of the Companies Act' 2013 by the Board of Directors in its meeting held on 24th May 2014. Their appointment as independent directors in the company are subject to the approval of the shareholders in the ensuing annual general meeting.

By virtue of Section 152 of the Companies Act,2013, Mr. Amit Chowdhuri, retires by rotation in the ensuing general meeting and is eligible for reappointment.

A brief resume, expertise, shareholding in your

company and details of other directorship of each of these directors to be appointed/ reappointed, are given in the Corporate Governance Report. Suitable resolutions for the approval of shareholders will be incorporated in the notice convening the annual general meeting.

A shareholder has instituted a proceeding against the Company under section 397/398 of the Companies Act' 1956 before the Company Law Board, Kolkata Bench, which is pending adjudication and being defended by the company.

#### **COMMITTEES OF BOARD**

The Board of Directors has reconstituted the terms of reference of the 'Audit Committee' of Directors and redefined its objectives in terms of section 177 of the Companies Act' 2013 and revised clause 49 of the Listing Agreement with the Bombay Stock Exchange.

The 'Remuneration Committee' of Directors has been renamed and reconstituted as 'Nomination and Remuneration Committee' of Directors in terms of section 178 of the Companies Act' 2013 and in line with the revised Corporate Governance Norms.

The 'Investor Grievance Committee' which was constituted by the Board to address the grievances of the shareholders has been renamed and reconstituted as 'Stakeholders Relationship Committee' of Directors to adhere to the needs of investors of the company.

The terms of references, policies and constitution of these committees have been discussed in detail in 'Corporate Governance Report'.

#### MANAGEMENT DISCUSSION AND ANALYSIS AND CORPORATE GOVERNANCE

In terms of the listing agreement with Bombay Stock Exchange, Report on Management Discussion & Analysis and the Report on Corporate Governance along with the Certificate from the Statutory Auditors certifying the compliance of Corporate Governance have been attached and forms part of Annual Report.



#### DIRECTORS REPONSIBILITY STATEMENT

Your Directors confirm that:

- In the preparation of the annual accounts, the applicable accounting standards have been followed;
- ii) They have selected such accounting policies and applied them consistently and made judgements and estimates that are reasonable and prudent so as to give a true and fair view of the state of affairs of your company as at 31st March 2014 and of the profit of your company for the financial year ended 31st March 2014.
- iii) They have taken proper and sufficient care for the maintenance of adequate accounting records in accordance with the provisions of the Companies Act, 1956 for safeguarding the assets of the company and for preventing and detecting fraud and other irregularities.
- iv) They have prepared the accounts on a 'going concern' basis.

#### AUDITORS

M/s. P.K. Nandy & Associates, Chartered Accountants, Kolkata, Statutory Auditors of the Company will retire at the conclusion of the forthcoming Annual General Meeting and being eligible offer themselves for reappointment. Cost Audit under section 233B of the Companies Act, 1956 is being carried out by firm of Cost Accountants appointed by the Board of Directors. The Company has re-appointed existing Internal Auditors M/s. A.R. Maity & Co., Chartered Accountants, for the financial year 2014-15.

#### AMALGAMATION

The Scheme of Amalgamation of Buragohain Tea Company Ltd into your company which received necessary approval from the respective shareholders of both the companies in meetings held on 23rd March, 2013 has been challenged by a shareholder and is pending adjudication before the Hon'ble High Court at Gauhati.

# PARTICULARS OF CONSERVATION OF ENERGY, TECHNOLOGY ABSORPTION AND FOREIGN EXCHANGE EARNINGS AND OUTGO

The reports on conservation of energy, or technology absorption and foreign exchange earning and outgo as required under section 217 (1)(e) of the previous Companies Act, 1956 are enclosed as Annexure-A and forms part of the Directors Report.

#### EMPLOYEE RELATIONS

The company has a large work force employed in the tea estates. The welfare and well being of the workers are monitored closely and harmonious relations with its employees are being maintained. The employee relations has remained cordial throughout the year and your Board of Directors wishes to place on record its appreciation for the dedicated services rendered by the executives, staff and workers at all levels.

None of the employees employed throughout the year or part of the year was in receipt of remuneration the aggregate of which exceeds the limit as prescribed under Section 217 (2A) of the Companies Act, 1956 for disclosure in the report of Board of Directors.

Place-Kolkata The 24th May 2014 For and on behalf of the Board of Directors **A. Farley** Chairman



# **ANNEXURE 'A'** TO THE DIRECTORS' REPORT

Particulars of Conservation of Energy, Technology Absorption and Foreign Exchange Earnings and Outgo as per section 217 (1) (e) of the Companies Act' 1956 read with Companies (Disclosure of Particulars in the report of Directors) Rules, 1988 for the year ended 31st March, 2014.

#### **CONSERVATION OF ENERGY** 1.

The Company is committed to and continues its efforts towards conservation of energy. The Audit Committee continued its study into further possible and feasible means and methods by which the company optimizes the use of energy. The Committee is dedicated towards implementation of strategy for superior energy management with tools and resources to help each step of the way.

- a) Energy conservation measures taken:
  - Replacement of old electrical i) motors by new energy efficient motors in phased manner. These energy efficient motors consume less current compared to conventional motors.
  - ii) Replacement of incandescent lamps, halogen and sodium vapor lamps with CFLs and LEDs.
  - Installation of energy efficient iii) equipments and battery charging systems at all offices.
  - iv) Adoption of policy of having heating and cooling equipment serviced regularly.
  - Phased replacement of old V) gensets.
  - Replacement of old air conditioners vi) with new air conditioners.
  - vii) Optimizing factory running hours and machinery usage to achieve high load factor and avail minimum tariff rates.

- Additional investments and proposals, b) if any, being implemented for reduction of consumption of energy.
  - Replacement of old and damaged i) capacitors.
  - Provision of new DG sets to ii) enhance captive power generation capacity and improve fuel efficiency.
  - Replacement of old transport iii) utilities with new fuel efficient vehicles.
- Energy usage has been controlled due C) to above mentioned efforts being undertaken and groups power cost has stayed within permissible limits.
- Total energy consumption & energy d) consumption per unit of production is enclosed in Form A.

#### 2. TECHNOLOGY ABSORPTION

Technology Absorption is enclosed in Form B.

#### 3. FOREIGN EXCHANGE EARNINGS AND OUTGO

- Activities relating to export, initiatives a) taken to increase exports, development of new export markets for products and services and export plans: Company is making efforts for marketing of its products in overseas markets. Effective steps have been taken in this regard.
- Total Foreign Exchange used and b) (Rs. In lacs) earned

	FY ended 31.03.2014	FY ended 31.03.2013
Total Foreign Exchange earned (FOB)	Nil	0.32
Total Foreign Exchange used	14.14	32.01

7



# FORM – A

# Disclosure of particulars with respect to conservation of energy

A.	Ρ	ower and Fuel Consumption	Unit	FY ended 31.03.2014	FY ended 31.03.2013
	1.	Electricity			
		a) Purchased			
		Unit	KWH	29,32,585	24,97,389
		Total amount	Rs.	2,16,14,174	1,83,51,905
		Rate/Unit	Rs./KWH	7.37	7.35
		<ul> <li>b) Own Generation (through diesel generator)</li> </ul>			
		Units	KWH	15,43,975	19,71,850
		Unit/Ltr. Of Diesel Oil	Rs.	3.49	3.51
		Rate/Unit (Average)	Rs./KWH	15.60	14.60
	2.	Furnace Oil			
		Quantity	K. LTR	4.30	6.85
		Total Amount	Rs.	2,30,201	3,04,305
		Average Rate	Rs./K.LTR	53,510	44,450
	3.	Natural Gas			
		Quantity	CUM	20,27,352	19,90,081
		Total amount	Rs.	2,60,47,760	1,45,95,362
B.	Co	nsumption per Unit of Production			
	Pro	oduct- Tea (Gross)	Kgs. *	56,77,637	55,34,462
	Ele	ctricity	KWH/KG	0.79	0.81
	Fui	mace Oil	LTR/KG	0.00	0.00
	Na	tural Gas	Rs./KG	4.59	2.64



# FORM – B

# Disclosure of particulars with respect to technology absorption

#### **RESEARCH & DEVELOPMENT**

a) Specific areas in which R & D is carried out by the company.

The company subscribes to Tea Research Association (TRA) which is registered under Section 35 (1) (ii) of the Income Tax Act, 1961. TRA's findings are experimentally tried out under local conditions for final adoption by the company.

#### b) Benefits derived as a result of R&D.

Efficiency and yield improvement, loss reduction, improving quality and modernization program.

#### c) Future Plan of Action.

Present programs are proposed to be continued.

#### d) Expenditure on R&D

	Year ended 31.03.2014 Rs.	Year ended 31.03.2013 Rs.
Capital	Nil	Nil
Recurring	5,32,636	6,01,936
Total R & D Expenditure	5,32,636	6,01,936
As a percentage of total turnover	0.05	0.06

#### Technology absorption, adoption and innovation

- a) Efforts, in brief, made towards technology absorption, adoption and innovation: Seminar and training programs were held for the managerial staff in additions to periodic discussion with Advisors.
- Benefits derived as a result of the above efforts: Increase in productivity and cost reduction by optimization of input.
- No import of technology was carried out during the last 5 years from the beginning of financial year.

Place : Kolkata

The 24th May 2014

For and on behalf of the Board of Directors **A. Farley** Chairman



# MANAGEMENT DISCUSSION AND ANALYSIS REPORT

#### 1. STATE OF INDIAN ECONOMY

The economic slowdown bottomed out last year. A spell of global financial turbulence caused capital outflows and pressure on the exchange rate but strong policy measures stabilized the situation. The economic downdraft of recent years appears to have calmed, and GDP growth in FY2014 is expected to inch upward by 5.5% on improved performance in industry and services. In FY2015, economic growth is expected to pick up to 6%, as a speeding up in advanced economies bolsters, external demand and government action opens some structural bottlenecks that have impeded industry and investment.

#### Indian Tea Industry

1.1 Structure : Tea is globally one of the most popular and cheapest beverages with major production centres in India, China, Kenya, Sri Lanka, Turkey and Vietnam. The tea industry is one of the oldest organized industries in India with large network of tea producers, retailers, distributors, auctioneers, exporters and packers. Total tea production in the world has exceeded 4 billion kgs with India producing about 1 billion kgs of tea. During 2008 to 2013 black tea production in India increased at a CAGR of 1.6% while consumption rose at a CAGR of 2.3%. India's annual tea production in 2013 is estimated at 1200 million kgs out of which 65% i.e. approximately 850 to 900 million kgs is produced by big tea growers while about 250 million kgs of tea is produced by small tea gardens.

Tea Exports has remained flat over the years due to constant increase in domestic consumption and increasing competition in the global market. Thus the prices in the industry are expected to be stable since domestic consumption is expected to rise steadily.

1.2 Developments : The year 2013 registered

mixed fortune for the Indian Tea Industry. Though higher crop was registred in all regions of the country than that of previous year, prices in most auction centres recorded some decline compared to previous year. Only Assam Orthodox teas fetched higher prices. Price differential between quality and medium blends has raised sharply thereby showing market preferences for quality teas.

Tea production in India grew by 6.5% in 2013 with an estimated production of 1200 million kgs as compared to 1,126 million kgs in 2012. Tea production is expected to grow up marginally in 2013-14 than the last year on account of better productivity from North India.

- 1.3 **Opportunities :** The Company operates seven tea estates in Assam which produces black tea. Globally, India, Kenya and Sri Lanka are the main producers of black tea. India is also largest consumer of black tea with an annual growth rate of 3.5% in consumption pattern. Decrease in production of black tea in the global front, specially substantial reduction of crop in Kenya, Malawi and Sri Lanka has lead to successive price escalations of black tea over last couple of years. However, the coming years are unlikely to witness such buoyancy in price levels due to stabilization of global black tea demand. The average price realisation for your company's made tea from own leaf was Rs. 207.33 per kg. for FY 2013-14 as against Rs. 199.76 per kg. for the FY 2012-13. Whereas, average price realisation for your company's made tea from bought leaf dropped to Rs.142.77per kg.for FY2013-14 as compared to Rs.148.62 for the FY 2012-13, which clearly establishes the market sentiments over quality teas.
- 1.4 **Threats** : Global climatic changes brought by deforestation and pollution had been adversely affecting rainfall patterns of all tea growing areas of North India which in turn has resulted in increased pest activity in all over Assam. This change in climatic conditions has been the major challenge being faced by the tea industry. To meet these



challenges substantial program on water harvesting, large scale planting of fuel trees to reduce the carbon emission and streamlining of marginal resources, introduction irrigation facilities in all gardens are required. Further, tea industry being largely labour intensive, employee cost is the major input cost for any tea unit and any considerable rise in the labour cost affects margins. During the year under review there has been effect of upward revision of wages for two times. Also increasing expenditure on account of welfare measures extended to the workers have affected the profitability of the company.

#### 2. PRODUCT WISE OPERATIONAL PERFORMANCE

Your company operates through seven high yield tea estates in upper Assam producing quality teas and some of the gardens are producing the top blends in Assam. The production of Black Tea for the current year was 56.77 lacs kgs, as against 55.34 lacs kgs, for the previous financial year ended 31st March 2013. Sales stood to 54.37 lacs kgs, for the previous year. Average price realisation of made tea from own leaf has been quite ahead of industry average this year and the comparative chart given below shows how the Company's teas commanded premium in the market:

(Average Prices - Rs / Kg)							
Tea Areas							
Assam	207.00	162	154				

**Note :** Moving average till Dec'13 of Company's teas excluding sale of teas produced from bought leaf.

#### 3. OUTLOOK

3.1 Tea : Tea Market is expected to remain strong in FY 2014 due to negative carry forward of old season stocks. It is also expected that premium quality teas will continue to fetch good prices. With easing of sanctions on Iran, prospect of Orthodox teas also look bright. The demand of the made tea from own crop of your company remained buoyant throughout the year. The price trends at the auctions have been attracting premium prices for quality teas. This is quite evident from the price realisation of the company's own tea leaves compared to the auction averages. However, this has to be viewed against the backdrop of sharp increase in wages and cost of all major inputs together with the huge social commitment costs which are to be acknowledged in coming years. A comparative chart below shows the growth trends of the company from its own crop and bought leaf for the last four financial years.

Particulars	2010-11	2011-12	2012-13	2013-14
Production (lac kgs)	51.52	52.33	55.34	56.77
Sales (lac kgs)	50.27	51.36	55.06	54.37
Avarage Price realisation (Rs/kg)	152	162	182	185

Note: Average Price from own and bougat leaf.

It is expected that the company can keep up its growth trend in terms of sales and profitability in the coming years with upgraded factories and renewed tea areas, barring unforeseen adverse climatic conditions.

Prospect : The coming years may witness

- Global demand of Black Tea will stabilize
   Good quality Black Tea will continue to attract premium prices and could reach a new threshold 

   Prices of medium blend will be driven by market dynamics
   Price gap between good quality CTC and medium blend will further widen.
- **3.2 Leisure Resort :** The leisure cum golf resort project initiated by the Company is equipped with 14 cottage rooms and a premium suit and it has became a major tourist attraction in Assam. Several top level golf tournaments have been organized in the resort with ample support from golfers in and around the



country. The resort is also equipped now with a state of the art conference hall and a SPA and it is expected to boost the tourism venture of the company.

3.3. Subsidiary Company : B & A Packaging India Ltd, the subsidiary company, is engaged in the production of high quality paper sacks and flexible laminates in its manufacturing outfit located in Balasore, Orissa. The production for the FY 14 was 147.16 lac pieces of paper sacks and 2.72 lacs kgs of flexible laminates. The Company has registered a turnover of Rs. 40.70 cr. and achieved a pre tax profit of Rs. 2.43 cr. for the financial year ended 31st March 14. The Management is looking new avenues for better marketing of its products. The subsidiary company has declared a dividend of 2.5% on its equity shares in this financial year.

#### 4. RISKS AND CONCERNS

#### 4.1 Business Risks

Fluctuations in the production cycle due to climatic change : Climate that is conductive to tea growth is one in which there is sunlight during the day and rain at night on an almost daily basis. Such dependency posses a serious risk. Although the quantum of rain has not changed much, the frequency has reduced and the rise in temperature has adversely affecting the crops. These climatic changes have resulted lower crops as well as higher incidence of pests and diseases and yields are showing a downward and erratic trends. This has resulted wide variation in the monthly production of tea.

Labour Intensity : Tea industry being highly labour intensive and subject to stringent labour laws, increasing employee and social commitment costs, as well as high infrastructure cost are becoming a major concern to the company.

**Coffee acting as a strong substitute to tea :** Apart from the sever competition that the domestic tea industry is facing from other tea producing countries, coffee is emerging as near perfect substitute and is posing greater challenge to the consumption of tea as many coffee producers are positioning the coffee as lifestyle beverage.

#### 4.2 Risk Mitigation System

Company has established risk а management strategy that comprise reasonable use of insurance products primarily to cover its exposure to financial risks resulting from natural calamities and operational adversities. Further, electronic auctions and payment settlement systems in Kolkata and Guwahati Auction centre have not only improvised price discovery mechanism in a transparent manner but also completely removed the risk of payment defaults by buyers. The risk analysis report is reviewed by the Management from time to time and the analysis covers the garden operations, rainfall, marketing, financial, regulatory and geographical risks. Based on this analysis suitable corrective actions are suggested by the Audit Committee. These are being evaluated to ensure that all identified risks are provided adequately and unidentified risks are guarded against to the extent feasible.

#### 5. INTERNAL CONTROL SYSTEM AND THEIR ADEQUACY

Internal Control system continues to be prime focus area for the company. Currently all the operations of the company are carried out in conformity with the defined process. The company also has policy of periodic internal audits and reviews of all business activities viz. purchase, stores, marketing, personnel, production, maintenance, finance and accounts, IT systems, through independent audit firm of repute. The reports of audit finding and action taken are tabled at each Audit Committee meeting and corrective actions suggested by the committee are closely



monitored. Further, the **Enterprise Resource Plan** has added stringent system checks in overall operating procedures which leads to better control and efficiency in the various processes.

#### 6. FINANCIAL PERFORMANCE & ANALYSIS

#### 6.1 Capital Structure

The total shareholders funds as at March 31, 2014 aggregated Rs. 65.94 cr. of which equity capital was Rs. 3.1 cr. comprising of 31,00,000 equity shares of Rs. 10 each.

#### 6.2 Dividend

Board of Directors has recommended an equity dividend of 30% i.e. Rs. 3 per share of Rs. 10 each. The Dividend outflow will aggregate to Rs. 93 lacs (excluding dividend tax).

#### 6.3 Revenue, Profits and Cash Flows

During the year under review, the company's gross revenue aggregated to Rs. 101.53 cr. compared to Rs.100.75 cr. in the previous financial year. Profit before tax and provisions stood to Rs. 12.32 cr. compared to similar profit of Rs. 11.50 cr. in the previous financial year. Though company has been projecting positive cash flows for the last five financial years, increased wages cost and the sharp inflation in the cost of power, fertilizers and chemicals have impacted the overall liquidity position of the company. The company has restructured its debt pattern in last the financial year replacing all high cost debts by term borrowings from banks. This has resulted in major curb on the incidence of finance cost.

#### 7. HUMAN RESOURCES

The company being a labour intensive unit, human resource management and development has been the prime thrust area and the company considers it as ongoing and continuing process. The company has employed over three thousand employees including executives and managers during the year. It has laid down its policies on Health & Safety, Waste Management, Cultural and Environment. Despite of isolated and remote locations of its gardens the company has been able to keep the morale of its managerial personnel as well as its workforce high throughout the year. Garden managerial personnel were inspired to undertake participation in various vocational courses and seminars organized by trade bodies, chamber of commerce and management institutions. Group activities like sports, outdoor visits and cultural events were organized in the gardens and Kolkata to instigate fellowship and team building. The management is happy to report that in course of the year there was no major disruption among the workforce and the company has been able to keep the employee attrition at its minimum level. The company places on record the co-operation received and dedication of all employees at the gardens and other establishments of the company.

#### 8. CAUTIONARY STATEMENT

Statements in the Management Discussion and Analysis describing the company's objectives, projections, estimates, and expectations are 'forward looking statements' within the meaning of applicable securities laws and regulations. Actual results could differ materially from those expressed or implied. Important factors that could make a difference to the company's operations include adverse climatic and economic conditions affecting demand/supply and price conditions in the markets in which the company operates, changes in the Government regulations, tax laws, certain presumptions on which estimates are based and other incidental factors.



# CORPORATE GOVERNANCE REPORT

#### PHILOSOPHY OF THE COMPANY

The company is engaged in the production of Black Tea and its tea is acknowledged as one of the finest blends in Assam . Likewise, the company strives to provide medical, educational and welfare facilities to all its employees which are quite above the basic requirement. The company's overall philosophy is excellence in all spheres of its operations.

In B & A Ltd, Corporate Governance Philosophy stems from our abovementioned belief of striving excellence and that Corporate Governance is a key element in improving efficiency and growth in all sectors as well as enhancing investor confidence.

#### I. BOARD OF DIRECTORS

The Board of Directors as on 31st, March 2014 consists of one Whole Time Director and seven Non-Executive Directors. Five Non-Executive Directors are also Independent Directors in terms of Clause 49 of the Listing Agreement with the Bombay Stock Exchange. Mrs. Anuradha Farley is the Chairman of the Board. During the FY 2013-14 eight Board Meetings were held on 3rd April 2013, 29th May 2013,14th August 2013, 30th August 2013, 14th November 2013, 5th February 2014,14th February 2014 and 31st March 2014. The composition of the Board of Directors, attendance of the Directors in Board or Annual General Meeting and shareholding details in the company during the Financial Year 2013-14 are detailed below :-

Name	Designation	Board Meetings Attended	attended	Directorship in other Companies ▲	Membership &	No of Shares held in the Company
Dr. H.P. Barooah (Expired on 31.07.13)	Executive Chairman & Managing Director	2	No	1	1	8,61,918
Mrs. Anuradha Farley	Non-Executive Director	2	No	1	NIL	4,800
Mr. Latifur Rahman*	Non-Executive Director	4	No	NIL	NIL	NIL
Mr. B.K.Gowami*	Non-Executive Director	5	No	10	4	NIL
Mr. Mr. Anjan Ghosh*	Non-Executive Director	7	Yes	1	2	NIL
Mr. R.K.Bhuyan*	Non-Executive Director	6	Yes	1	NIL	NIL

# B&A Limited



Name	Designation	Board Meetings Attended	attended	Directorship in other Companies ▲	Committee Membership & (Chairmanships) in other Indian Companies ▲	No of Shares held in the Company
Mr. P.K.Datta*	Non-Executive Director	6	Yes	NIL	NIL	NIL
Mr. A.Chowdhuri	Non-Executive Director	8	No	1	2	NIL
Mr. Somnath Chatterjee	Managing Director	8	Yes	2	2	2,42,430
Mr. R. RoyChoudhury	Non-Executive Director	1	No	1	1	NIL
Mr. Sudipto Sarkar	Non-Executive Director	NIL	No	7	6	NIL
Mr. Anjan Kumar Sarma 🖲	Whole Time Director	NIL	Yes	2	NIL	NIL

★ Independent Directors

The Directorship/Committee Membership/Chairmanship in other Companies exclude private limited cos', foreign cos' and section 25 cos'.

 Mr. R. Roy Choudhuri held directorship till 29.04.2013. Mr Sudipto Sarkar held directirship till 02.09.2013. Mr Anjan Kumar Sarma resigned on 06.12.2013.

#### DIRECTORS WITH MATERIALLY SIGNIFICANT, PECUNIARY OR BUSINESS RELATIONSHIP WITH THE COMPANY

As required under Accounting Standard 18 transactions with related parties are furnished under clause11 of Note 28 of the Notes to the Accounts appended to the Balance Sheet for the year ended 31st March 2014. There was no transaction of material nature with the Promoter, Directors or their relatives, etc. that may have potential conflict with the interest of the company, other than those, disclosed in the said note.

#### II. COMMITTEES OF THE BOARD

#### 1. AUDIT COMMITTEE

The Audit Committee of Directors, which was constituted in terms of Corporate Governance norms of the Listing Agreement was reconstituted in line with section 177 of the Companies Act,2013 and revised norms of Corporate Governance as stated in clause 49 of the Listing Agreement with Bombay Stock Exchange. The primary objective of the Audit Committee is to discharge responsibilities relating to accounting and reporting of financial practices adopted by the company, surveillance of internal controls as well as accounting and audit activities. The revised terms of reference of the Audit Committee inter alia includes:

- (a) to recommend appointment, remuneration and terms of appointment of auditors of the company.
- (b) to review and monitor the auditors independence and performance and effectiveness of audit process.
- (c) to review and examination of annual and quarterly financial statements and the auditor's report thereon.
- (d) to oversee the company's financial reporting process and the disclosure of its financial information to ensure that



the financial statements are correct, sufficient and credible.

- (e) to approve or modify of transactions of the company with related parties.
- (f) to scrutinize of inter corporate loans and investments.
- (g) to value the undertakings or assets of the company, wherever it is necessary.
- (h) to evaluate the internal financial controls and risk management systems.
- to monitor the end use of funds raised through public issues and other offers and related matters.
- (j) to review with the management, performance of statutory and internal auditors, adequacy of the internal control systems and reviewing adequacy of internal audit functions.
- (k) to review the substantial defaults in the payment to depositors, debenture holders and shareholders of the company.
- (I) to review of the functioning of the whistle blower mechanism.
- (m) to carry out such functions that will be delegated to the committee from time to time.

#### **Composition and Meetings**

As on 24th May, 2014 i.e. on the date of adoption of Corporate Governance Report by the Board, Audit Committee comprises of three Directors, all of them are independent. The Board has appointed Mr. Anjan Ghosh, Chartered Accountant, as Chairman of the committee. The Company Secretary acts as the Secretary to the committee. Audit Committee met four times during Financial Year 2013-14, viz. on 29th May 2013, 14th August 2013, 14th November 2013 and 14th February 2014. The composition of the Audit Committee and attendance of the members during financial year 2013-14 are as follows:-

Name	Category	Number of meetings attended
Mr. Anjan Ghosh	Non-Executive Independent	4
Dr. H.P. Barooah (since deceased)	Executive Director	1
Mr. B.K.Goswami	Non-Executive Independent	3
Mr. Latifur Rahman	Non-Executive Independent	3

# 2. NOMINATION AND REMUNERATION COMMITTE

The Board has reconstituted the 'Remuneration Committee' and renamed it 'Nomination and Remuneration Committee' in compliance with section 178 of the Companies Act' 2013 and revised Clause 49 of the Listing Agreement with the Bombay Stock Exchange. The role of the Nomination and Remuneration Committee inter alia includes:

- (a) to identify persons who are qualified to become directors and who may be appointed in senior management and to recommend the board accordingly.
- (b) to evaluate the performance of every director and report to the Board.
- (c) to formulate policy for recommendation to the Board for remuneration of the directors, key managerial personnel and other employees.



#### **Composition and Meetings**

The Committee as on 24th May 2014 i.e. on the date of adoption of Corporate Governance Report by the Board comprises of three directors, all of them are non-executive and majority of them are independent. Mr. Anjan Ghosh acts as the Chairman of the committee. The other members are Mr. A. Chowdhuri and Mr. B.K. Goswami. In the Financial Year 2013-14 two meetings were held on 29th May 2013 and 30th August 2013.

#### **Details of Remuneration Paid to the Directors**

During the financial year 2013-14, Non-Executive Directors of the company were paid sitting fees of Rs. 5,000/- for attending each meeting of the Board of Directors and Audit Committee and Rs. 2,000/- for attending meetings of Investor Grievances Committee and Remuneration Committee. Besides sitting fees, the Non-Executive Directors of the company were not paid any other remuneration or commission except reimbursement of conveyance expenses. With effect from 24th May ,2014, the sitting fees has been increased to Rs. 10,000/- for attending meetings of the Board of Directors and Audit Committee and Rs. 6,000/- for attending meetings of Investor Grievances Committee, Remuneration Committee and Corporate Social Responsibility Committee. Whole Time Directors were paid remuneration as approved by the shareholders. The details of the payments made to the Directors during the financial year ended 31st March 2014 are given below:-

Name	Designation	Sitting fees	Salary & Perks	Commission	Total
		(Rs.)	(Rs.)	(Rs.)	(Rs.)
Dr. H.P.Barooah (since deceased)	Executive Chairman & Managing Director	-	19,01,998	_	19,01,998
Mrs. A. Farley	Non-Executive Director	10,000	-	-	10,000
Mr. Latifur Rahman	Non-Executive Director	-	-	_	_
Mr. B.K.Gowami	Non-Executive Director	44,000	_	_	44,000
Mr. Anjan Ghosh	Non-Executive Director	57,000	-	_	57,000
Mr. R.K.Bhuyan	Non-Executive Director	30,000	-	_	30,000
Mr. P.K.Datta	Non-Executive Director	30,000	_	_	30,000
Mr. A.Chowdhuri	Non-Executive Director	44,000		-	44,000 -
Mr. R. RoyChoudhury	Non-Executive Director	-	_	_	_
Mr. Sudipto Sarkar	Non-Executive Director	-	_	_	_
Mr. Somnath Chatterjee	Managing Director Director	-	16,89,047	_	16,89,047
Mr. Anjan Kumar Sarma	Whole Time Director	-	2,90,636	_	2,90,636

Note : ● Mr. Latifur Rahman waived his sitting fees during FY 2013-14. ● Mr. Sudipto Sarkar remained director till 2nd September, 2013, Mr.R. Roychoudhury has remained Managing Director of the subsidiary company and did not receive any sitting fees. Mr. Anjan Sarma was employed part of the year.



# 3. INVESTOR GRIEVANCES COMMITTEE/ STAKEHOLDER RELATIONSHIP COMMITTEE

The Board has reconstituted 'Investor Grievances Committee' as 'Stakeholders Relationship Committee' in compliance with section 178 of the Companies Act' 2013 and revised clause 49 of the listing agreement with Bombay Stock Exchange. The role of the Stakeholders Relationship Committee inter alia includes:

- (a) to consider and resolve the grievances of the security holders of the Company.
- (b) to consider the complaints relating to the transfer of shares.
- (c) to consider the complaints relating to the non-receipt of Balance Sheet, declared dividends.
- (d) to consider the performance of Registrar and Share Transfer Agents of the Company.

#### **Composition and Meetings**

As on 24th May, 2014 the committee comprises of Mr. Amit Chowdhuri (Chairman) and Mr. Somnath Chatterjee as a member of that committee. In the financial year 2013-14, no committee meeting was held.

#### 4. SHARE TRANSFER COMMITTEE

The Board has delegated the share transfer power to a Committee named Share Transfer Committee. Till 31st July ,2013 the Committee comprised of Dr. Hemendra Prasad Barooah, since deceased and Mr. Somnath Chatterjee. After the death of Dr. Barooah, Mr. Anjan Ghosh and Mr. Amit Chowdhuri, Directors were co-opted as members. The Committee meets once in a fortnight to attend to share transfer formalities.

## 5. CORPORATE SOCIAL RESPONSIBILITY COMMITTEE

The Board in its meeting held on 24th May 2014 has constituted a three member committee of the Board under Chairmanship of Mr. P.K. Datta, an independent director to formulate a Corporate Social Responsibility (CSR) Policy and recommend expenditure for the CSR initiatives of the company. The other members of the committee are Mr. Anjan Ghosh and Mr. Somnath Chatterjee.

# III. PROFILE OF DIRECTORS SEEKING APPOINTMENT/REAPPOINTMENT

- A. Mr. Basant Kumar Goswami, a retired IAS officer, held very senior administrative positions like Chief Secretary, Govt. of Jammu and Kashmir, Secretary, Tourism, Director General, Tourism, Govt. of India . Born in 1935 he topped Punjab University in English Masters. He has also remained Chairman of the Tea Board of India. Mr. Goswami does not hold any shares in the Company.
- B. Mr. Latifur Rahman, Founder Chairman of Transcom Group of Companies, the most successful business venture of Bangladesh, joined the Directorate in November 2011. Mr. Rahman, born in



1945 has been heading the entire Transcom Group which employs over 10,000 persons and has a turnover exceeding US\$ 500 million. His business ventures include marketing and distribution of beverages, fast foods, manufacture and marketing of electronic products, tea plantations, media and insurance products. Mr. Rahman currently presides over International Chamber of Commerce, Bangladesh and has remained a member of Executive Board of Bangladesh Bank. Mr. Rahman does not hold any shares in the Company.

**C. Mrs. Anuradha Farley** born in 1954 is the elder daughter of Dr. Hemendra Prasad Barooah founder and erstwhile chairman of the Company. She has been educated in India and US and holds an associate degree of Summa cum Laude.

D. Mr. Amit Chowdhuri born in 1949, is a Hons. Graduate from St. Edmunds College, Shillong. In his 39 years of career he has served J. Thomas & Co. Pvt. Ltd, a Kolkata based reputed tea auction house, in several capacities including Chairman and Managing Director. He has been associated with various committees connected with tea and tea auction throughout India and has represented various tea delegations in India and abroad. He has served the Board of Tengpani Tea Co. Ltd and Grob Tea Co. Ltd. He does not hold any shares in the Company.



#### Details of Directorship, Committee Membership, Chairmanship held in other Companies :

Name	Name of the Company	Directorship	Committee Membership
Mr. B.K.Goswami	Jai Prakash Associates Ltd	Director	Audit Committee Remuneration Committee
	Global Trust Capital Finance Ltd.	Director	
	Mata Securities (P) Ltd.	Director	
	New Kennilworth Hotels Ltd.	Director	
	L. H. Sugar Factories Ltd	Director	
	J. P. Infratech Ltd	Director	Audit Committee
	Nector Life Sciences Ltd.	Director	
	Conservation Corparation of India Ltd	Director	
	Jaypee Development Corporation Ltd		
	Simbhaoli Sugars Ltd.	Director	Audit Committee
	Jaypee Meghalaya Powers Ltd.	Director	
Mr. Latifur Rahman	Transcom Ltd	Director	NIL
	Transcom Beverages Ltd.	Director	
	Transcom Foods Ltd.	Director	
	Transcom Distribution Co. Ltd.	Director	
	Transcom Electronics Ltd.	Director	
	Bangladesh Lamps Ltd.	Director	
	Bangladesh Electrical Industries Ltd.	Director	
	Eskayef Bangladesh Ltd.	Director	
	Mediastar Ltd.	Director	
	Transcraft Ltd.	Director	
	Transcom Mobile Ltd.	Director	
	Transcom Cables Limited	Director	
	Mediaworld Limited	Director	
	Monipur Tea Company Limited	Director	
	Marina Tea Company Limited	Director	
	M. Rahman Tea Company Limited	Director	
	Transfin Trading Ltd.	Director	
	Holcim (Bangladesh) Ltd.	Director	
	Nestle Bangladesh Ltd.	Director	
	National Housing Finance & Investments Limited	Director	
	Ayna Broadcasting Corp. Ltd.	Director	
	Trinco Ltd.	Director	
	Transcom Consumer Products Ltd.	Director	
	Linde Bangladesh Ltd.	Director	
Mrs. Anuradha Farley	B & A Pakaging India Ltd.	Director	NIL
Mr.Amit Chowdhuri	B & A Pakaging India Ltd.	Director	Audit Committee & Remuneration Committee
	Rockland Realty Pvt. Ltd	Director	Nil

Note : All directorship held by Mr Rahman are in foreign companies.



#### IV. DISCLOSURES

i) Disclosures on materially significant related party transactions

There were no transactions of material nature with the promoters, the directors or the management or their subsidiaries or relatives during the period, which would have potential conflict with the interest of the company at large.

#### ii) Details of noncompliance

No penalties/strictures have been imposed on the company by Bombay Stock Exchange or Securities and Exchange Board of India or any other authority, on any matter related to capital markets, during the last three years.

 The Company has adopted a 'Whistle Blower Policy' / Vigil Mechanism in terms of section 177 of the Companies Act' 2013 read with

#### V. GENERAL SHAREHOLDERS INFORMATION

#### i) Details of last three Annual General Meetings

Rule 7 of Companies (Meeting of Board) Rules 2014 and revised clause 49 of the Listing Agreement with Bombay Stock Exchange. The Audit Committee has been authorised to oversee the vigil mechanism process. The Whistle Blower Policy has been communicated at all levels and published in the website of the company. The employees can directly contact the Chairman of the Audit Committee in this regard.

- iv) The company has complied with the entire mandatory requirement to Clause 49 of the Listing Agreement executed with Bombay Stock Exchange.
- v) The CEO/CFO certificate as required under clause 49(V) of the Listing Agreement was laid before the Board of Directors and was taken on record by the Board.

Date	Location	Time	Special Resolutions Passed
14th July 2011	Indu Bhawan Mahatma Gandhi Road Jorhat-785001	10.30 a.m.	No Special Resolution was passed
6th August 2012	Indu Bhawan Mahatma Gandhi Road Jorhat-785001	10.30 a.m.	<ol> <li>Appointment of Executive Chairman and Managing Director</li> <li>Payment of Family Pension to the Ex-Managing Director's wife.</li> <li>Amendment to the Articles of Association of the Company.</li> </ol>
27th August 2013	Indu Bhawan Mahatma Gandhi Road Jorhat-785001	10.30 a.m.	No Special Resolution was passed

#### ii) Postal Ballot

No special resolution was passed through postal ballot during the financial year ended 31st March 2014, as per the procedures prescribed in the Companies (Passing of Resolutions by Postal Ballot) Rules, 2001. **Special Resolution proposed through Postal Ballot :** No special resolution is proposed to be passed through postal ballot.

#### iii) Means of Communication

• Quarterly, Half Yearly and Annual Financial



Results are published in English in 'Business Standard', Kolkata Edition, and in Assamese, namely 'Dainik Agradoot', the same are also available in the website of the company at www.barooahs.com and disseminated in the web portal of Bombay Stock Exchange. Investors can directly contact the Company Secretary via email at investorrelations @bandaltd.in.

- No formal presentation has been made to any Institutional Investors or Analysts during the year.
- Management Discussion & Analysis is a part of Annual Report.

#### iv) Implementation of Code of Conduct

The Company has adopted the 'Code of Conduct' for its employees at all levels including Senior Management and Directors. The code has been circulated among all employees. As required under clause 49 of the listing agreement, the affirmation as regards compliance with the Code from Directors and Senior Management personnel has been obtained for FY 2013-14.

#### v) Compliance with SEBI (Prohibition of Insider Trading Regulations) 2002.

In pursuance of these regulations, the Company has formulated Insider Trading Code for it's employees and Directors for dealing in shares of the company. Forms have been designed for the purpose of receiving information from the employees and Directors of the company. Further, the Trading Window for dealing in shares of the company has been closed for the Directors and employees of the company as per the Insider Trading Code in force in the company.

#### vi) Annual General Meeting


Day, Date, -	Saturday, 27th September 2014			
Venue-	Registered office of the company at Indu Bhawan, Mahatma Gandhi Road, Jorhat- 785 001.			

#### vii) Financial Calendar for FY 2014-15

,		
	First Quarter Results :	Within 2nd Week of August, 2014
	Half yearly Results :	Within 2nd Week of November, 2014
	Third Quarter Results:	Within 2nd Week of February 2015
	Fourth Quarter/	
	Annual Results :	End of May 2015
viii)	Book Closure Dates :	20th September to 27th September 2014 (Both days inclusive)
ix)	Dividend : Payment Dates	The dividend as re- commended by the Board of Directors, if declared in the Annual General Meeting, will be paid on or after 2nd October 2014.

#### x) Listing of shares on Stock Exchanges

The equity shares of the company is listed on Bombay Stock Exchange Limited (BSE). Listing fees as well as Custodian Fees with National Securities Depository Ltd (NSDL) and central Depository Services Ltd (CDSL) for company's dematerealised shares for the financial year 2014-15 has been paid to



the respective stock exchange and depositories. The stock code of the exchanges is **508136**. The equity shares of the company are regularly traded in B

segment of the exchange. The monthly volume of turnover of stocks in BSE remained around 1.33 lacs on an average for the financial year 2013-14.

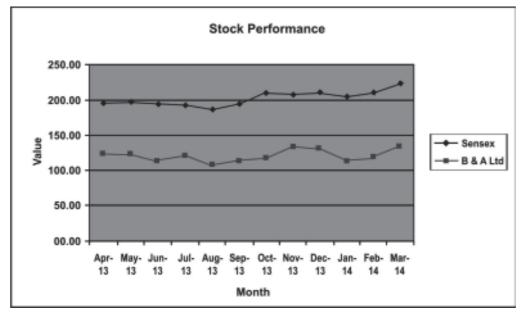
#### xi) Stock Price Data

Stock Price data for the period 1st April 2013 to 31st March 2014 are detailed below :-

Month	Monthly high (Rs)	Monthly low (Rs)	Month	Monthly high (Rs)	Monthly low (Rs)
April 13	143.50	113.50	Oct 13	127.35	105.00
May 13	137.45	100.10	Nov 13	136.00	110.50
June 13	133.05	110.00	Dec 13	133.00	117.75
July 13	129.00	96.10	Jan 14	131.00	111.65
Aug 13	123.00	96.00	Feb 14	121.95	106.65
Sept 13	123.90	100.00	Mar 14	139.80	112.20

**Sources :** Data Compiled from BSE official website.

#### xii) Stock Performance



Note : Both S&P BSE Sensex and B & A share price are indexed to 100 at the beginning of the year



Share Range	No. of shareholders	(%) As to total No. of	Number of shares held	(%) As to total No. of shares
	Shareholders	holders	Shares heru	NO. OF SHARES
1-500	2798	88.21	4,07,702	13.15
501-1000	190	5.99	1,52,374	4.92
1001-2000	85	2.68	1,26,599	4.08
2001-3000	31	0.98	75,249	2.43
3001-4000	20	0.63	69,863	2.25
4001-5000	13	0.41	58,332	1.88
5001-10000	15	0.47	1,09,181	3.52
10001-50000	13	0.42	2,39,286	7.72
50001-100000	2	0.06	1,57,375	5.08
100001 & above	5	0.15	17,04,039	54.97
Total	3172	100.00	31,00,000	100.00

# xiii) Distribution of Shareholding as at 31st March, 2014:

#### xiv) Equity Shareholding pattern as at 31st March, 2014 :

Category	/		Number of Shares	(%)
A)	Pro	moter		
	(i)	Individuals/HUF	14,21,348	45.85
	(ii)	Bodies Corporate and Trusts	4,12,267	13.30
B)	Pub	lic Shareholding		
	(i)	Mutual funds/UTI	115	0.01
	(ii)	FI/Banks/Insurance Companies	1,200	0.04
	(iii)	Bodies Corporate	1,00,162	3.23
	(iv)	Others (NRI and Trusts)	10,366	0.33
	(v)	Individuals		
		a) Holding upto Rs.1 lac	9,17,273	29.59
		b) Rs. 1 lac & above	2,37,269	7.65
Tota	al		31,00,000	100.00



# xv) Dematerialization of Shares and Liquidity

The Company's equity shares are compulsarily traded in Bombay Stock Exchange in the electronic form. As on 31st March, 2014, 28,95,828 shares representing 93.41% of total equity capital was held in electronic form. The shareholders can hold the shares in demat form either through NSDL or CDSL. The ISIN number allotted to the Company is INE489D01011.

#### xvi) Investor Grievance Redressal System

The Investor Grievances against the company are handled by the company's Registrar and Transfer Agent, M/s. MCS Share Transfer Agent Ltd, Kolkata, in consultation with the secretarial department of the company. The registrars have adequate skilled staff with professional qualifications and advanced computer systems for speedy redressal of the investor grievances. The total process of settlement of a complaint right from its receipt to disposal is fully computerized to ensure timely settlement. It normally takes 15 days from the date of receipt of the complaint for disposal of investor grievances.

Further any kind of grievances may be specifically addressed to Company Secretary and sent to the corporate office of the company at 113, Park Street, 9th Floor, Kolkata-700 016 for speedy redress. Alternatively investors can mail to Company Secretary at investorrelations@bandaltd.in.

#### xvii) Registrar & Transfer Agent :

MCS Share Transfer Agent Ltd 12/1/5, Manohorpukur Road (Ground Floor) Kolkata - 700026 Phone : 033 4072-4051 (3 lines) Fax : 033 4072 4050 Email - mcssta@rediffmail.com

- xviii) **Registered Office :** Indu Bhawan,Mahatma Gandhi Road, Jorhat, Assam- 785001
- xix) Tea Estates : The location of the company's seven tea estates, situated in Upper Assam, and also of the address of the GovindapurTea Estate of Buragohain Tea Co. Ltd awaiting merger, is as follows:-

Salkathoni Tea Estate P.O. Sapekhati Dist. Sibsagar Assam	Mokrung Tea Estate P.O. Furkating Assam	Samaguri Tea Estate P.O. Gatonga Assam	Gatoonga Tea Estate P.O. Gatonga Assam
Barasali Tea Estate P.O. Borhat Dist. Sibsagar, Assam	Kuhum Tea Estate P.O. Titabar Assam	Sangsua Tea Estate P.O. Gatonga Assam	Govindapur Tea Estate P.O. Latekujan Golaghat Assam



# xx) Non-mandatory requirements of Corporate Governance

As required under non-mandatory requirements, the company has strived to present unqualified financial statements for the last three financial years. Further the Directors has been presented with the business model of the company as well as the risk profile of the business parameters of the company, their responsibilities as directors, and the best ways to discharge

Place : Kolkata The 24th May, 2014 them. Also the company has adopted a 'Whistle Blower Mechanism' to report unethical behaviour, actual or suspected fraud or violation of company's policies.

#### xxi) Declaration

As provided under Clause 49 of the Listing Agreement of the Stock Exchanges, all Board Members and Senior Manage ment Person nel have affirmed compliance with the Code of Conduct of the Company during the Financial year ended March 31, 2014.

> For B&A Ltd. **A. Farley** *Chairman*



# AUDITORS' CERTIFICATE ON CORPORATE GOVERNANCE

To The Members of B&A LIMITED

We have examined the compliance of conditions of Corporate Governance by **B&A Limited**, for the year ended **31st March**, **2014** as stipulated in Clause 49 of the Listing Agreement of the said company with the Bombay Stock Exchange Limited.

The compliance of conditions of Corporate Governance is the responsibility of the Management. Our examination has been limited to a review of the procedures and implementations thereof, adopted by the company for ensuring compliance with the conditions of Corporate Governance as stipulated in the said clause. It is neither an audit nor an expression of opinion on the financial statements of the company.

In our opinion and to the best of our information and according to the explanations given to us, and based on the representations made by the Directors and the Management, we certify that the company has complied with the conditions of Corporate Governance as stipulated in Clause 49 of the above mentioned Listing Agreement.

We further state that such compliance is neither an assurance as to the future viability of the company nor the efficiency or effectiveness with which the Management has conducted the affairs of the Company.

For P. K. Nandy & Associates Chartered Accountants Registration No. 307043E P. K. NANDY Proprietor Membership No. 11505

Kolkata, 24th May, 2014



# INDEPENDENT AUDITORS' REPORT

To The Members of B & A LIMITED

#### **Report on the Financial Statements**

1. We have examined the accompanying financial statements of **B & A LIMITED** ('the Company'), which comprise the Balance Sheet as at **31st March**, **2014**, the Statement of Profit and Loss and Cash Flow Statement for the year then ended and a summary of significant accounting policies and other explanatory information.

#### Management's Responsibility for the Financial Statements

2. The company's Management is responsible for the preparation of these financial statements that give a true and fair view of the financial position, financial performance and cash flows of the company in accordance with the Accounting Standards referred to in Section 211(3C) of the companies Act, 1956 ('the Act') read with the General Circular No. 15/2013 dated 13th September,2013 of the Ministry of Corporate Affairs in respect of Section 133 of the Companies Act,2013. These responsibility includes the design, implementation and maintenance of internal control relevant to the preparation and presentation of the financial statements that give a true and fair view and are free from material misstatement, whether due to fraud or error.

#### **Our Responsibility**

- 3. Our responsibility is to express an opinion on these financial statements based on our examination. We conducted our audit in accordance with the standards on Auditing issued by the Institute of Chartered Accountants of India. Those Standards require that we comply with ethical requirements and plan and perform the examination to obtain reasonable assurance about whether the financial statements are free from material misstatement.
- 4. An audit involves performing procedures to obtain audit evidence about the amounts and the disclosures in the financial statements. The procedures selected depend on the auditor's judgment, including the assessment of the risks of material misstatement of the financial statements, whether due to fraud or error. In making those risk assessments, we consider the internal control relevant to the company's preparation and fair presentation of the financial statements in order to design audit procedures that are appropriate in the circumstances. An audit also includes evaluating the appropriateness of the accounting policies used and the reasonableness of the accounting estimates made by the Management, as well as evaluating the overall presentation of the financial statements.
- 5. We believe that the audit evidence we have obtained is sufficient and appreciate to provide a basis for our opinion.

#### Opinion

- 6. In our opinion and to the best of our information and according to the explanations given to us, the aforesaid financial statements give the information required by the Act in the manner so required and give a true and fair view in conformity with the accounting principles generally accepted in India :
  - (i) in the case of the Balance Sheet, of the state of affairs of the company as at **31st March**, **2014**;
  - (ii) in the case of the Statement of Profit and Loss, of the profit of the company for the year ended on that date; and



(iii) in the case of the Cash Flow Statement, of the cash flows of the company for the year ended on that date.

#### Report on other Legal and Regulatory Requirements

- 7. As required by the Companies (Auditor's Report ) Order, 2003, ('the Order') issued by the Central Government of India in terms of sub-section (4A) of Section 227 of the Act, we give in the Annexure a statement on the matters specified in paragraphs 4 and 5 of the said Order.
- 8. As required by Section 227(3) of the Act, we report that :
  - a) We have obtained all the information and explanations, which to the best of our knowledge and belief, were necessary for the purposes of our audit;
  - b) In our opinion, proper books of account as required by law, have been kept by the company, so far as appears from our examination of those books;
  - c) The Balance Sheet, the Statement of Profit and Loss and the Cash Flow Statement dealt with by this report are in agreement with the books of account;
  - d) In our opinion, the Balance Sheet, the Statement of Profit and Loss and the Cash Flow Statement comply with the Accounting Standards referred to in sub - section (3C) of Section 211 of the Act read with the General Circular No.15/2013 dated 13th September,2013 of the Ministry of Corporate Affairs in respect of Section 133 of the Companies Act, 2013.
  - e) On the basis of written representations received from the Directors and taken on record by the Board of Directors, we report that none of the Directors is disqualified as on 31st March,2014 from being appointed as a Director in terms of clause (g) of sub-section (1) of Section 274 of the Act.

#### For P. K. Nandy & Associates

Chartered Accountants Registration No. 307043E **P.K.NANDY** *Proprietor* Membership No. 11505

Kolkata, The 24th May, 2014


# ANNEXURE TO INDEPENDENT AUDITORS' REPORT

# (Referred to in Paragraph 7 under the heading of 'Report on Other Legal Regulatory Requirements' of our report of even date)

- 1. (a) The company has maintained proper records showing full particulars including quantitative details and situation of its fixed assets on the basis of available information.
  - (b) As represented by the Management to us, the Fixed Assets have been physically verified by the Management during the year in a phased manner, which in our opinion is reasonable, having regard to the size of the company and nature of its assets. No material discrepancies were noticed on such physical verification as compared to book records.
  - (c) In our opinion, the fixed assets disposed of during the year, do not constitute a substantial part of the fixed assets of the company and such disposal has not affected the going concern status of the company.



- (a) The inventories excluding those lying with third parties have been physically verified by the Management during the year, at reasonable intervals. In our opinion, the frequency of verification is reasonable.
  - (b) In our opinion and according to the information and explanations given to us, the procedures of physical verification of inventories followed by the Management are reasonable and adequate in relation to the size of the company and the nature of its business.
  - (c) The company has maintained proper records of inventories. As explained to us, there were no material discrepancies noticed on physical verification of inventories as compared to the book records.
- 3. The company has neither granted nor taken any loans, secured or unsecured to/from companies, firms or other parties covered in the register maintained under Section 301 of the Act, and as such clauses (iii)(b) to (iii)(d) of the Order are not applicable.
- 4. In our opinion and according to the information and explanations given to us, there are adequate internal control procedures commensurate with the size of the company and the nature of its business for the purchase of inventory and fixed assets and for the sale of goods. During the course of our audit, we have not observed any continuing failure to correct major weaknesses in internal control system.
- 5. In respect of contracts and arrangements entered in the register maintained in pursuance of Section 301 of the Act :
  - (a) To the best of our knowledge and belief and according to the information and explanations given to us, particulars of contracts or arrangement that needed to be entered into the register maintained under the said section have been so entered.
  - (b) According to the information and explanations given to us, where the transactions made in pursuance of such contracts of arrangements during the year are in excess of Rs.5,00,000/-, they have been made at prices, which are, *prima facie*, reasonable having regard to the prevailing market prices at the relevant time.
- 6. In our opinion and according to the information and explanations given to us, directives issued by the Reserve Bank of India and the provisions of Sections 58A and 58AA of the Act and the rules framed there-under, to the extent applicable, have been complied with.
- 7. In our opinion, the internal audit system of the company is commensurate with its size and nature of its business.
- 8. We have broadly reviewed the books of account maintained by the company pursuant to the Order made by the Central Government for the maintenance of cost records under Section 209(1)(d) of the Act and are of the opinion that *prima facie* the prescribed accounts and records have been made and maintained. We have not, however, carried out a detailed examination of the same.
- 9. (a) According to the information and explanations given to us and according to the books and records as produced and examined by us, in our opinion the company is generally regular in depositing with the appropriate authorities undisputed statutory dues such as Provident Fund, Investor Education and Protection Fund, Central Sales Tax, Wealth-tax, Customs Duty, Value Added Tax, Service Tax, Cess and other statutory dues applicable to it.



There is no arrears outstanding statutory dues as at the last day of the financial year for a period of more than 6 months from the date they become payable.

(b) According to the information and explanations given to us there was no disputed dues of Sales Tax, Income Tax, Customs Duty, Wealth Tax, Excise Duty and Cess as on 31st March, 2014 except -

Excise Duty [CENVAT Credit disallowed by	Current Year	Previous Year
the Excise Authority-Appeal Pending]	11,27,944	11,27,944
Arrear Land Revenue	5,59,746	14,20,304

- 10. The company earned cash profit in this financial year and in the immediately preceding financial year and there is no accumulated losses at the end of this financial year.
- 11. According to the information and explanations given and on the basis of records examined by us, we are of the opinion that the company has not defaulted in repayment of dues to any financial institutions or banks.
- 12. The company has not granted loans and advances on the basis of security by way of pledge of equity shares and other securities.
- In our opinion and according to the information and explanations given to us, the nature of activities of the company does not attract any special statute applicable to chit fund and nidhi/ mutual benefit fund/societies.
- 14. The company is not dealing or trading in equity shares, securities and other investments.
- 15. During the period under examination, the company has not given any guarantee for loan taken by others from bank or financial institutions.
- 16. In our opinion, the term loans have been applied for the purpose for which they were obtained.
- 17. According to the information and explanations given to us and on an overall examination of the Balance Sheet of the company, we report that the company has not used funds raised on short-term basis for long-term investment.
- 18. The company has not made any preferential allotment of shares to parties or companies covered in the register maintained under Section 301 of the Act.
- 19. During the period covered by our audit, the company has not issued any debentures.
- 20. The company has not raised any money through a public issue during the year.
- 21. During the course of examination of the books and records of the company, carried out in accordance with the generally accepted practices and according to the information and explanation given to us, we have neither come across any instance of fraud on or by the company noticed or reported during the year nor we have been informed of any such case by the management.

#### For P. K. Nandy & Associates

Chartered Accountants Registration No. 307043E **P.K.NANDY** *Proprietor* Membership No. 11505

Kolkata, The 24th May, 2014



## **BALANCE SHEET AS AT 31ST MARCH, 2014**

		Note	As at			As at
		No.	31st Ma	arch, 2014	31:	st March, 2013
I.	EQUITY AND LIABILITIES		Rs.	Rs.	Rs.	Rs.
	(1) Shareholder's Funds					
	Share Capital	2	3,10,00,000		3,10,00,000	
	Reserves and Surplus	3	62,84,65,810		54,32,20,759	
				65,94,65,810		57,42,20,759
	(2) Non-Current Liabilities				0.07.00.004	
	Long-term borrowings	4	7,62,41,303		6,67,60,024	
	Deferred tax liabilities (Net)	5 6	2,03,59,248 10,67,984		1,72,77,685	
	Other Long Term Liabilities Long-term provisions	7	6,06,07,862		10,67,984 5,62,32,391	
	Long-term provisions	1	0,00,07,002	15,82,76,397	5,02,52,591	14,13,38,084
	(3) Current Liabilities			10,02,70,007		14,10,00,004
	Short-term borrowings	8	17,04,78,564		15,90,47,770	
	Trade Payables	9	9,31,99,036		11,82,17,266	
	Other current liabilities	10	6,61,01,139		5,81,59,187	
	Short-term provisions	11	4,91,49,915		4,57,57,162	
	-			37,89,28,654		38,11,81,385
		TOTAL		1,19,66,70,861		1,09,67,40,228
II.	ASSETS					
	(1) Non-current assets Fixed assets					
		12	92 07 00 054		04 55 00 004	
	<ul><li>(i) Tangible assets</li><li>(ii) Intangible assets</li></ul>	12	83,97,00,951 8,91,638		81,55,82,831 6,52,515	
	(iii) Capital work-in-progress	12	57.62.109		19.24.304	
			84,63,54,698		81,81,59,650	
	Non-current investments	13	3.81.45.480		3.81.45.480	
	Long Term Loans and Advances		13,58,84,240		11,42,49,880	
	C			1,02,03,84,418		97,05,55,010
	(2) Current assets					
	Inventories	15	6,07,96,757		4,62,69,196	
	Trade Receivables	16	1,04,58,059		1,23,80,387	
	Cash and cash equivalents	17	4,05,88,240		2,14,34,920	
	Short-term loans and advances	18	5,96,52,303		4,12,61,693	
	Other current assets	19	47,91,084	47 62 96 442	48,39,022	10 61 05 040
		Total		<u>17,62,86,443</u> 1,19,66,70,861		12,61,85,218 1,09,67,40,228
Sir	nificant Accounting Policies	1		1,13,00,70,001		1,03,07,40,220
	ites to the Accounts	28				
110						

The Notes to the Accounts referred to above form an integral part of the Balance Sheet

This is the Balance Sheet referred to in our Report of even date.

# For P.K. NANDY & ASSOCIATES Chartered Accountants

Registration No. 307043E **P.K. Nandy**  *Proprietor* Membership No. 11505 Kolkata,24th May, 2014

**D. Chowdhury** Company Secretary

Anjan Ghosh Director For and on behalf of the Board Anuradha Farley

Chairman

Somnath Chatterjee Managing Director



# BA

# STATEMENT OF PROFIT AND LOSS

	Note No.	For the year ended 31.03.2014	For the year ended 31.03.2013
		Rs.	Rs.
Revenue from operations	20	1,00,82,64,286	1,00,29,48,057
Other Income	21	71,02,007	45,61,653
Total Revenue		1,01,53,66,293	1,00,75,09,710
Expenses			
Cost of material consumed	22	22,52,12,593	22,53,59,509
Change in Inventories (Stock of Tea)	23	(1,18,87,794)	1,39,67,876
Employee benefit expenses	24	31,14,31,730	28,82,12,106
Financial Cost	25	4,82,16,000	6,35,10,898
Depreciation and Amortization expenses	26	2,03,70,001	1,86,36,737
Other Expenses	27	29,87,32,610	28,27,34,405
		89,20,75,140	89,24,21,531
Profit/(Loss) before Taxation		12,32,91,153	11,50,88,179
Provision for Income Tax		(2,10,00,000)	(2,30,00,000)
Provision for Deferred Taxation		(30,81,563)	(37,86,900)
Profit/(Loss) after Taxation Carried Forw	vard	9,92,09,590	8,83,01,279
Earnings per Share(Basic & Diluted)		32.00	28.48
Significant Accounting Policies Notes to the Accounts	1 28		

The Notes to the Accounts referred to above form an integral part of the Statement of Profit & Loss

This is the Statement of Profit and Loss referred to in our Report of even date.						
For P.K. NANDY & ASSOCIATES						
Chartered Accountants	Chartered Accountants For and on behalf of the Board					
Registration No. 307043E						
P.K. Nandy	Anuradha Farley					
Proprietor		Chairman				
Membership No. 11505	D. Chowdhury	Anjan Ghosh	Somnath Chatterjee			
Kolkata		Director				
24th May, 2014	Company Secretary	Director	Managing Director			
2 min may, 2011						



# SIGNIFICANT ACCOUNTING POLICIES AND NOTES TO THE ACCOUNTS

#### 1. SIGNIFICANT ACCOUNTING POLICIES

#### a) Fixed Assets

Tangible assets:-

- i) Free hold Land, Lease hold Land & Plantations, Buildings, Plant & Machinery, Electrical Installations and Vehicles situated at the company's tea estates were revalued as at 31st December, 1993, at net of replacement cost by approved valuers appointed for the purpose. The resultant incremental effect in the value of the related fixed assets arising from the aforesaid revaluation over and above the increase which had arisen as a result of prior revaluation of the company's Free Hold Land and Lease Hold Land & Plantations, Buildings and Plant and Machinery at the tea estates on 1.4.85 at net of replacement cost was transferred to Revaluation Reserve.
- ii) Other Fixed Assets items [ i.e. items not covered by revaluation referred to in (i) above] are stated at cost.
- iii) Additions to assets [ referred to in (i) above] subsequent to the date of revaluation are stated at cost.
- iv) Assets acquired on hire purchase are capitalised at cash cost.
- v) Expenditure on Replanting and Replacement are capitalised under Lease Hold Land & Plantations as per consistent policy of the company and Tea Board Replanting and Extension Planting Subsidy are deducted from the value of Lease Hold Land & Plantations as and when received.
- vi) Capital subsidy received from Statutory Authorities is treated as capital receipt and shown under Capital Reserve.
- vii) Loss on account of Impairment of Assets is to be recognised if and when the carrying amount of Fixed Assets exceeds the recoverable amount i.e higher of net selling price and value in use.

Intangible assets :-

The expenses of computer software installed at the company's gardens, corporate office and Registered office have been capitalised.

#### b) Capital work-in-progress

These are stated at cost which includes payments for availing facilities in connection with the work -in-progress.- Nil

#### c) Depreciation

- i) Depreciation on Fixed Assets upto 31.3.85 has been provided for on Written Down Value Method.
- ii) From 1.4.85, depreciation on Fixed Assets covered by revaluation referred to in a(i) above is calculated at their revalued amounts on the Straight Line Method at rates specified in Schedule



# SIGNIFICANT ACCOUNTING POLICIES AND NOTES TO THE ACCOUNTS

XIV to the Companies Act,1956 and accordingly includes additional depreciation charge. An amount equivalent to the aforesaid additional depreciation charge is transferred to the credit of the year's Profit & Loss Account from Revaluation Reseve.

- From 1.4.85, depreciation on other assets items [i.e. not covered by revaluation referred to in (a)(i)above] is calculated on Straight Line Method at rates specified in Schedule XIV to the Companies Act,1956
- iv) Depreciation on Lease Hold Land used for Tea Plantation has not been provided since on expiry of Lease period when lease rent is paid the Lease Hold Land is renewed for similar period on which lease was granted. During the year under audit the free-hold and lease- hold land and plantation have been seperately shown.

#### d) Investments

Investments in Shares are stated at cost less adjustment for permanent dimunition in value thereof to the extent determined. Profit /Loss on disposals of such investment are recognised as income/expenditure.

#### e) Inventories

Inventories are valued as under:

- Stores and Spare Parts : At lower of cost (determined under weighted average method) and net realisable value.
- Stock of tea : Valued at average cost or net realisable value, whichever is lower.

#### f) Foreign Currency Transactions

Sales and expenditure in foreign currency are translated at rupee value at rates ruling on the date of transactions.

#### g) Retirement Benefits

- i) Gratuity is accounted for on the basis of actuarial valuation.
- ii) Provident funds are accounted for on accrual basis with contribution to recognised funds.

#### h) Sales

Sales are recognised on passing of property in goods i.e. delivery as per terms of sale or an completion of auction in case of auction sale.

#### i) Recognition of Income and Expenditure

- i) Items of Income are recognised on accrual basis except Dividend, refund of government dues, Taxes and sundry receipts which are treated on cash basis.
- ii) Items of Expenditure are recognised on accrual basis.

#### j) Research and Development

Contribution made to approved Research & Development Associations is charged as revenue on accrual basis.



	As at <u>31.03.2014</u> Rs.	As at <u>31.03.2013</u> Rs.
2. SHARE CAPITAL		
Authorised		
50,00,000 Equity Shares of Rs. 10/- each	5,00,00,000	5,00,00,000
5,00,000 Redeemable Cumulative Preference,		
Shares of Rs 100/- each	5,00,00,000	5,00,00,000
	10,00,00,000	10,00,00,000
Issued, Subscribed and Fully Paid-up		
31,00,000 Equity Shares of Rs. 10/- each		
fully Subscribed and paid up	3,10,00,000	3,10,00,000
Of the above Shares-		
(1) Shares in the Company held by each Shareholder holding more than 5	percent Shares:	

- 8,61,918 Shares by Dr. H.P Barooah
- 3,16,200 Shares by Mrs. S.Shetty
- 2,42,430 Shares by Mr.Somnath Chatterjee
- (2) 1,43,210 Equity Shares of Rs. 10/- each fully paid up have been allotted as Bonus shares by Capitalisation of Reserves. ( Previous Year -Same)
- (3) Final Call on 30,000 Equity Shares amounting to Rs.1,48,425/- were fully paid up by way of Capitalisation of Reserves. (Previous Year -Same)
- (4) 6,47,763 Equity Shares of Rs. 10/-each fully paid up have been allotted for consideration other than cash pursuant to Schemes of Amalgamation (Previous Year- Same)
- (5) There is no change in Share Capital during the year

3. RESERVES AND SURPLUS	Balance as at 01.04.2013	Additions	Deductions	Balance as at 31.03.2014
	Rs.	Rs.	Rs.	Rs.
Capital Reserve Securities Premium Reserve Revaluation Reserve General Reserve Surplus in Profit & Loss Statement (See note below)	1,24,27,906 10,01,49,818 23,36,78,839 2,01,53,307 <u>17,68,10,889</u> 54,32,20,759		- 30,84,004 - 30,84,004	1,24,27,906 10,01,49,818 23,05,94,835 3,00,74,266 <u>25,52,18,985</u> <u>62,84,65,810</u>
Note:-		31.03.2013		31.03.2014
		Rs.		Rs.
Opening Surplus		10,64,06,851		17,68,10,889
Surplus as per Profit & Loss Statement		8,83,01,279		9,92,09,590
Less: Proposed Dividend on Equity Sha	ares	(77,50,000)		(93,00,000)
Provision for Tax on Proposed Div	vidend	(13,17,113)		(15,80,535)
Transfer to General Reserve		<u>(88,30,128)</u> 17,68,10,889		<u>(99,20,959)</u> 25,52,18,985



		As at <u>31.03.2014</u> Rs.	As at <u>31.03.2013</u> Rs.
4.	LONG TERM BORROWINGS SECURED		
	Term Loans		
	<b>From United Bank of India</b> Secured by hypothecation of existing and future tangable assets (Excluding the assets purchased under hire purchase Scheme of Tea Board) including tea crop, with United Bank of India and additionaly secured by Equitable Mortgage of Fixed Assets situated at the Tea Estates and at Kolkata (2/C,Hastiings Park Road,Kolkata-27) of the Company, besides the personal guarantee of a Director. (Re-payable within, 2020)	2,44,00,828	4,26,19,212
	From Karur Vysya Bank	4,72,96,528	-
	Secured by hypothecation of a Flat of the Company situated at Kolkata (113,Park Street,9th Floor, Kolkata - 700016). (re-payable within ,2016)		
	From Tea Board Secured / to be secured by assets purchased under the Tea Board Hire Purchase Scheme. (Re-payable within December, 2013)	-	48,76,980
	UNSECURED		
	From Public	45,43,947	1,92,63,832
	(By way of Fixed Deposits)		
		7,62,41,303	6,67,60,024
5.	DEFERRED TAX LIABILITY (NET)		
•.	Deferred Tax Liabilities	4 26 90 044	2 76 29 670
	Being Tax Impact on difference between WDV of Block of Assets as per Income Tax Laws and book WDV of Fixed Assets.	4,36,89,044	3,76,38,679
	<b>Deferred Tax Assets</b> Being Tax Impact on Unabsorbed losses and/or depreciation carried forward as per income tax laws, recognised on the basis of estimated Taxable income for future years as per existing provisions of law.	-	-
	Expenses charged in the books but allowance deferred under Income tax laws	2,33,29,796	2,03,60,994
	Net Deferred Tax Liability	2,03,59,248	1,72,77,685



NOTES TO THE ACCOUNTS	As at <u>31.03.2014</u> Rs.	As at <u>31.03.2013</u> Rs.
6. OTHER LONG TERM LIABILITIES Trade Payable	10,67,984 10,67,984	10,67,984 10,67,984
7. LONG TERM- PROVISIONS Provision for Gratuity	6,06,07,862 6,06,07,862	5,62,32,391 5,62,32,391
8. SHORT-TERM BORROWINGS Working Capital Loan United Bank of India (Cash Credit Accounts) Secured by hypothecation of existing and future current assets including tea crop, with United Bank of India and additionally secured by Equitable Mortgage of Fixed Assets situated at the Tea Estates, besides personal guarantee of a director.	17,04,78,564 <u>17,04,78,564</u>	15,90,47,770 <u>15,90,47,770</u>
<b>9. TRADE PAYABLES</b> Short Term Liabilities (including micro,small and medium enterprises Rs.2,11,555 P. Y. Rs. 1,18,451) Other Payable	9,16,71,666 15,27,370 9,31,99,036	11,62,23,742 19,93,524 11,82,17,266



1			
7	n		١
(	к	А	
V		$\sim$	У
1		1	
	_	_	

NOTES TO THE ACCOUNTS	As at <u>31.03.2014</u> Rs.	As at <u>31.03.2013</u> Rs.
10. OTHER CURRENT LIABILITIES		
Current Liabilities on Long-Term Debts		
From United Bank of India	3,04,83,000	3,02,25,000
Secured by hypothecation of existing and future tangible assets (Excluding the assets purchased under hire purchase scheme of Tea Board) including tea crop, with United Bank of India and additionaly secured by Equitable Mortgage of Fixed Assets situated at the Tea Estates and at Kolkata (2/C,Hastings Park Road, Kolkata-27) of the company, besides the personal guarantee of a director.		
From Indusind Bank	-	1,80,00,000
Secured by hypothecation of a Flat of the company situated at Kolkata (6, Dover Road, Flat No. 4B, Kolkata- 700019). (repayable within, 2014)		
From Karur Vysya Bank	2,66,66,668	_
Secured by hypothecation of a Flat of the Company situated at Kolkata (113,Park Street,9th Floor, Kolkata - 700016). (re-payable within ,2016)		
Loan From Others	10,801	10,801
Loan For Vehicles (Instalments not yet due)	55,37,743	94,41,792
Unclaimed Dividend	34,02,927	4,81,594
	6,61,01,139	5,81,59,187
11. SHORT TERM-PROVISIONS		
Provision for Gratuity	1,33,14,180	1,08,32,805
Provision for Income Tax (Net of Advance Tax)	2,49,55,200	2,58,57,244
Proposed Dividend	93,00,000	77,50,000
Provision for tax on Proposed Dividend	15,80,535	13,17,113
	4,91,49,915	4,57,57,162



40

# **12. FIXED ASSETS**

		GROSS BLOCK	BLOCK			DEPRECIATION	IATION		NET	BLOCK
Description of Assets	Original/ Revalued Cost as at 01.04.2013	Additions during the Year	Sale/ Adjustment durring the Year	Total as at 31.03.2014	Up to 31.03.2013	For the Year	Disposal/ Adjustment during the Year	Total as at 31.03. 2014	As at 31.03.2014	As at 31.03.2013
	Rs.	Rs.	Rs.	Rs.	Rs.	Rs.	Rs.	Rs.	Rs.	Rs.
TANGIBLE ASSETS										
FREE HOLD LAND	33,14,431	I	I	33,14,431	I	I	I	I	33,14,431	33,14,431
LEASE HOLD LAND										
& PLANTATIONS	38,53,57,777	1,96,46,387	I	40,50,04,164	I	I	I	I	40,50,04,164	38,53,57,777
BUILDINGS	35,50,00,854	1,67,76,422	I	37,17,77,276	8,49,71,956	76,31,113	I	9,26,03,069	27,91,74,207	27,00,28,898
PLANT & MACHINERY	19,18,81,573	45,77,035	I	19,64,58,608	10,01,24,302	78,95,691	I	10,80,19,993	8,84,38,615	9,17,57,271
ELECTRICAL INSTALLATION	4,25,85,788	24,29,150	I	4,50,14,938	2,14,87,951	17,36,253	I	2,32,24,204	2,17,90,734	2,10,97,837
VEHICLES	5,67,77,339	12,10,968	3,43,555	5,76,44,752	3,06,38,703	38,65,544	3,26,377	3,41,77,870	2,34,66,882	2,61,38,636
OFFICE EQUIPMENT	30,45,006	51,215	I	30,96,221	17,50,014	1,12,707	I	18,62,721	12,33,500	12,94,992
COMPUTER	57,84,322	8,09,316	1,65,170	64,28,468	32,43,544	5,25,898	1,54,532	36,14,910	28,13,558	25,40,778
FURNITURE & FITTINGS	2,53,16,724	18,30,337	6,80,478	2,64,66,583	1,12,64,513	13,58,888	6,21,678	1,20,01,723	1,44,64,860	1,40,52,211
INTANGIBLE ASSETS										
<b>COMPUTER SOFTWARE</b>	14,30,689	5,67,034		19,97,723	7,78,174	3,27,911		11,06,085	8,91,638	6,52,515
TOTAL	1,07,04,94,503	4,78,97,864	11,89,203	1,11,72,03,164	25,42,59,157	2,34,54,005	11,02,587	27,66,10,575	84,05,92,589	81,62,35,346
Previous Year	98,99,25,272	8,13,30,489	7,61,258	1,07,04,94,503	23,32,57,815	2,17,20,741	7,19,399	25,42,59,157	81,62,35,346	

# Notes :

- Additions during the year to Lease Hold Land & Plantations include Rs.1,85,54,512/- (Previous year Rs.2,03,28,498/-) on account of Replanting & Replacement. <u>.</u>
- Furniture & Fittings includes Silverware, Original Cost Rs.5,13,430/- on which no depreciation has been Charged. N
- Company's Tea Estates carried out by an approved valuer as at 31st December 1993 has resulted in an increase in value by Rs. 2134.64 lacs(Land & Plantations A Revaluation (at net of replacement cost) of Land and Plantations, certain Buildings, Plant & Machinery, Electrical Installations and Vehicles situated at Rs.13,25,55,536,-Buildings Rs.5,32,34,797/-, Plant & Machinery Rs.1,66,74,540/-, Electrical Installations Rs.75,70,432/-, and Vehicles Rs.34,28,697/-) over and above Rs.335.28 lacs increase which had arisen as a result of a revaluation of the Company's Land & Plantations, Buildings and Plant & Machinery at Tea Estate on 1.4.85 at net of replacement basis. ы.
- Land & Plantation, Buildings, Plant & Machinery, Vehicles, Electrical Installation, Furniture & Fittings and Office Equipments include Rs. 3,47,38,831, Rs.48,51,415 Rs.1,40,42,977 Rs. 5,19,594, Rs.7,86,303, Rs 52,220 and Rs.15,37,619 respectively on account of development of land and other assets being used for golf game. 4



**B&A Limited** 



NOTES TO THE ACCOUNTS	As at 31.03.2014	As at
	Rs.	<u>31.03.2013</u> Rs.
13. NON CURRENT INVESTMENTS		
LONG TERM INVESTMENTS		
Other Investments		
Shares (Quoted at Cost)		
91 Equity Shares of Rs.10/-each fully paid up in ICICI Bank Ltd. (P. Y. same)	4,980	4,980
Shares (Unquoted at Cost)		
250 Equity Shares of Rs.100/-each fully paid up in Assam Financial Corporation (P. Y. same)	25,000	25,000
18,000 Equity Shares of Rs.10/-each fully paid up in Heritage North East Pvt. Ltd (P. Y. same)	3,60,000	3,60,000
National Savings Certificate (VI Issue) (Lodged With Excise Authorities) (P.Y. same)	1,000	1,000
9,800 Equity Shares of Rs.10/-each fully paid up in Kaziranga Golf Club Pvt. Ltd. (P.Y. same)	98,000	98,000
Investments in Subsidiary Company		
Shares (Quoted at Cost)		
35,54,829 Equity Shares of Rs.10/-each fully paid up		
in B & A Packaging India Ltd. (P. Y. same)	3,76,56,500	3,76,56,500
	3,81,45,480	3,81,45,480
Quoted Investments- Market value of Rs.6,45,62,345/-		
(P. Y. Rs. 6,40,64,822/-)	3,76,61,480	3,76,61,480
Other Unquoted Investments	4,84,000	4,84,000
	3,81,45,480	3,81,45,480
14. LONG-TERM LOANS AND ADVANCES		
(Unsecured, Considered good)		
Other Loans and Advances	13,17,73,558	11,08,43,825
Security Deposits	41,10,682	34,06,055
	13,58,84,240	11,42,49,880



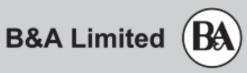
NOTES TO THE ACCOUNTS	As at <u>31.03.2014</u> Rs.	As at <u>31.03.2013</u> Rs.
<b>15. INVENTORIES</b> [For valuation of Inventories refer to note (e) on Note No.1]		
Stock of Tea	1,92,79,794	73,92,000
Stock of Stores at Garden	4,15,16,963	3,88,77,196
	6,07,96,757	4,62,69,196
16. TRADE RECEIVABLES		
(Unsecured, Considered good)	77 42 276	77 42 276
Outstanding for a period exceeding six months Others	77,43,376	77,43,376
Others	<u>27,14,683</u> 1,04,58,059	<u>46,37,011</u> 1,23,80,387
		1,20,00,007
17. CASH AND CASH EQUIVALENTS	7 44 040	0.70.000
Cash on Hand Balance with Scheduled Banks-	7,11,016	8,76,089
In Current Accounts	2,96,54,290	1,39,22,753
In Marginal Deposit Accounts	2,98,54,290	93,266
In Unpaid Dividend Accounts	8,05,733	5,92,271
Other Bank Balances-	0,00,700	0,02,271
In Fixed Deposits (incl. accrued int.) more than		
twelve months maturity	82,43,816	51,13,270
In Other Term Deposit Account	10,17,711	8,37,271
	4,05,88,240	2,14,34,920
18. SHORT-TERM LOANS AND ADVANCES		
(Unsecured, Considered good)		
Other Loans and Advances	5,96,52,303	4,12,61,693
	5,96,52,303	4,12,61,693
19. OTHER CURRENT ASSETS		
Subsidies receivable from Government	647,631	_
Deferred Expenditure (Interest on Hire Purchase)	5,87,972	12,83,541
Balance with Central Excise Authorities (Duty Drawback)	35,55,481	35,55,481
	47,91,084	48,39,022
	,	



NOTES TO THE ACCOUNTS	For the year ended 31.03.2014 Rs.	For the year ended 31.03.2013 Rs.
20. REVENUE FROM OPERATION		
Sales-(Gross)	1,00,82,64,286	1,00,29,48,057
	1,00,82,64,286	1,00,29,48,057
21. OTHER INCOME	40.00.004	0.00 507
Interest Received	10,20,861	8,98,567
Sundry Receipts	1,41,039	3,35,692
Insurance Claims	25,48,769	9,03,952
Sale of Green Leaf Replanting Subsidy	_ 16,19,079	5,28,412 8,32,092
Reptanting Subsidy Rent Received	3,42,830	3,42,830
Profit on sale of Assets	5,42,050	1,04,139
Liabilities no longer required written back	14,29,429	6,15,969
Elabilities no longer required written back	71,02,007	45,61,653
		40,01,000
22. COST OF MATERIAL CONSUMED		
Purchase of Green Leaf	22,52,12,593	22,53,59,509
	22,52,12,593	22,53,59,509
23. CHANGE IN INVENTORIES		
Opening Stock of Tea	73,92,000	2,13,59,876
Less: Closing Stock of Tea	(1,92,79,794)	(73,92,000)
	(1,18,87,794)	1,39,67,876
	(1,10,01,104)	1,00,01,010
24. EMPLOYEE BENEFIT EXPENSES		
Salaries, Wages, Bonus and Gratuity	25,06,83,648	23,07,96,738
Contribution to Provident & Other Fund	2,42,37,303	2,35,24,980
Labour and Staff Welfare	3,65,10,779	3,38,90,388
	31,14,31,730	28,82,12,106
25. FINANCIAL COST		
Interest and Financial Charges	4,82,16,000	6,35,10,898
	4,82,16,000	6,35,10,898



		the year		or the year
		31.03.2014		31.03.2013
		Rs. Rs.		Rs. Rs.
26. DEPRECIATION & AMORTIZATION EXPENSES				
Depreciation		2,34,54,005		2,17,20,741
Less: Transferred from				
Revaluation Reserve		(30,84,004)		(30,84,004)
		2,03,70,001		1,86,36,737
27. OTHER EXPENSES				
Manufacturing Expenses				
Consumption of Stores and				
Spares parts	5,26,51,453		4,50,62,930	
Repairs to Buildings	85,19,549		89,25,547	
Repairs to Machinery	1,51,80,934		1,34,61,704	
Power and Fuel	7,21,61,036		7,32,84,487	
Cess on Tea	28,64,927		28,79,586	
		15,13,77,899		14,36,14,254
Selling and Distribution Expenses				
Freight, Brokerage & Selling Expenses		5,82,94,071		5,55,25,806
Establishment Expenses				
Rent, Hire & Service Charges	23,40,555		21,49,719	
Rates, Taxes & Association				
Subscription	1,03,58,212		1,08,15,131	
Travelling & Conveyance	95,58,462		1,24,41,965	
Professional Charges	1,47,93,631		1,02,59,669	
Vehicle Running & Maintenance	1,71,62,185		1,65,98,587	
Insurance	36,31,738		32,93,159	
Miscellaneous Expenses	3,07,99,542		2,76,45,115	
Loss on Sale of Assets	1,315		_	
Directors Fees and Expenses	2,15,000		1,91,000	
Auditors Remuneration	2,00,000		2,00,000	
		8,90,60,640		8,35,94,345
		29,87,32,610		28,27,34,405



NC	DTE NO. 28	31.03.2014 Rs.	31.03.2013 Rs.
1.	Other liabilities in Note No. 9 include Rs.34,02,927/- (Previous year Rs.4,81,594/-) in respect of unclaimed dividends.		
2.	Disclosure regarding Micro,Small and Medium Enterprises		
	<ul> <li>The principal amount and interest due thereon remaining unpaid to any supplier as at the end of the year: Principal Interest</li> </ul>	2,11,555 Nil	1,18,451 Nii
	ii) The amount of interest accrued and remaining unpaid at the end of the year	Nil	Nil
	<ul> <li>The amount of interest paid in terms of Section 16,along with the amount of payment made to the supplier beyond appointed day during the year Principal Interest</li> </ul>	Nil	Nil Nil
	iv) The amount of further interest remaining due and payable even in the succeeding years, until such date when the interest dues as above are actually paid to the Micro and Small Enterprises	Nil	Ni
3.	Estimated amount of contracts remaining to be executed on capital account and not provided for Rs. Nil (Previous year Rs.Nil)		
4.	The Company has only one business segment of manufacture and Sale of black tea, hence AS 17 of Companies accounting Rules,2006 do not apply.		
		Current Year	Previous Year
5.	Amount paid and /or payable to Auditors:	Rs.	Rs.
	Audit Fees	1,50,000	1,50,000
	Tax Audit Fees	50,000	50,000
	Other Services	1,62,076	1,01,500
		3,62,076	3,01,500
6.	Contingent Liabilities		
	<ul> <li>Liability for Excise Duty</li> </ul>	11,27,944	11,27,944
	<ul> <li>Liability for Arrear Land Revenue</li> </ul>	5,59,746	14,20,304



		Current Year Rs.	<u>Previous Year</u> Rs.
7. <b>C</b>	Quantitative information in respect of tea		
i	) Capacity		
	a) Licensed	Not Applicable	Not Applicable
	b) Installed ( As certified by Management)	80 Lac Kg.	80 Lac Kg.
		Kgs.	Kgs.
i	i) Production	56,77,637	55,34,462
i	ii) Staff & Labour Tea	64,750	82,260
i	v) Tea Waste	58,600	60,906
\ \	) Saleable Production	55,54,287	53,91,296
\ \	i) Opening Stock	52,800	1,68,188
\ \	rii) Sales	54,37,966	55,06,684
\ \	viii) Closing Stock	1,69,121	52,800
Ė	x) Green Leaf Plucked, Purchased & Consumed	2,53,93,185	2,48,39,397

8. <b>a)</b>	Value of stores and spare	Current Year		Previous Year	
	parts consumed:	Value (Rs.)	Percentage	Value (Rs.)	Percentage
	i) Indigenous ii) Imported	5,26,51,453 Nil	100% Nil	4,50,62,930 Nil	100% Nil

Current year

22,52,12,593

14,13,748

Rs.

Nil

Previous year

22,53,59,509

Rs.

32,838

32,01,398

#### b) Raw Materials

- Green leaf plucked (Value cannot be attributed as the same is produced in the Company's own gardens)
- ii) Green leaf purchased (inclusive of carrying charges)

#### 9. Earning in Foreign exchange

- Value of Export at F.O.B (Net)
- 10. Expenditure in Foreign Currency
  - Foreign Travel



#### 11. Related Party Disclosures - pursuant to AS 18 of Companies (Accounting Standards) Rules 2006

(a) Where control exists:
 Related Parties
 Name:
 B & A Packaging India Ltd.

#### (b) Others

Late H.P.Barooah (Part of the year) Mr Somnath Chatterjee Mr Anjan Sharma (Part of the year) Heritage North East Pvt.Ltd. Kaziranga Golf Club Pvt.Ltd. Barooahs & Associates Pvt.Ltd Buragohin Tea Company Ltd. Assam Tea Brokers Pvt. Ltd. Super Packaging Ltd. Rockland Realty Pvt. Ltd Morris Construction Pvt.Ltd. Hacienda Properties Pvt.Ltd. Relationship: Subsidiary Company

Key Management Personnel Key Management Personnel Key Management Personnel Associate Company Associate Company Other Related party Other Related party

#### Particulars of transaction during the year ended 31st March,2014:

	Particulars		Key-		Other
		Subsidiary	management	Associate	Related
		Company	Personnel	Company	Party
		(Rs.)	(Rs.)	(Rs.)	(Rs.)
(A)	Purchase of Paper Sacks	60,68,327	-	-	_
(B)	Purchase of Green Leaf/Provision				
	for services	-	-	-	5,33,90,372
(C)	Interest on Fixed Deposits	-	30,73,243	-	_
(D)	Directors Remuneration	-	38,81,681	-	_
(E)	Loan from Others	-	10,801	-	_
(F)	Loan Given (with interest				
	Rs 2,63,372)	2,60,63,372	-	-	-
(G)	Received for Rent & Other services	90,000	-	200,000	38,400
(H)	Balance outstanding at the year				
	end Debit/(Credit)	(53,359)	-	3,356,043	10,84,10,679



#### 12.(A)Notes on share capital (Note 2 of the Notes to the accounts) :-

- (a) With regards to 8,61,918 equity shares in the company held by Late H.P.Baroooah, a proceeding is pending before Learned Civil Judge at Jorhat being Title suit no.41 of 2012.
- (b) Of 3,16,200 equity shares in the company held by Mrs.S.Shetty, a proceeding is pending before Learned Civil Judge at Jorhat with respect to 2,21,230 shares being Title suit no 47 of 2012.
- (c) With regards to 2,42,430 equity shares in the company held by Mr.S.Chatterjee a proceeding is pending before Learned Judge at City Civil Court, Kolkata being Title Suit no. 306 of 2014.
- (B) Investments (Note 13 of the notes to the accounts):-

The shares of B & A Packaging India Ltd. has been thinly traded in the Stock Exchange from the financial year 2002 onwards till date and therefore valuation as certified by the company's auditor has been taken as market value of shares.

13. Company's Long Term benefit Scheme presently consist of Gratuity only. Following are the details of amount recognised in the Financial Statements in respect of gratuity as per acturial valuation:

#### TABLE-1

Acturial calculation for AS 15 (Rev,2005) for the purpose of Net Assets/Liability, Recognised in the Balance Sheet .

SI.	Description	1st April,2013	31st March,2014
i)	Present Value of Defined Benefit Obligation	(6,70,65,195)	(7,39,22,042)
ii)	Fair value of Plan Assets	-	-
iii)	Fund Status[Surplus/(Defecit)]	6,70,65,195)	(7,39,22,042)
iv)	Unrecognised Past Service Cost	-	-
v)	Net Assets/(Liability) recognized in the Balance Sheet	(6,70,65,195)	(7,39,22,042)

#### **REVISED SCHEDULE VI OF THE COMPANIES ACT**

SI.	Description	31.03.2013	31.03.2014
a)	Current Liability		
	Current Liability Division of Definet Obligation (Current/Non-Current)		
	<ul> <li>Current Defined Benefit Obligation at the end of the period</li> </ul>	87,55,231	1,88,34,132
	<ul> <li>Non-Current Defined Benefit Obligation at the end of the period</li> </ul>	5,83,09,964	5,50,87,910
	Total Defined Benefit Obligation at the end of the period	6,70,65,195	7,39,22,042



### **TABLE-2**

#### **GRATUITY FUND**

Acturial calculation for AS 15 (Rev,2005) for the purpose of Disclosure of Employer Expenses for the period ended 31st March,2014.

SL.	Description	Year 2013-2014
i)	Current Service Cost (including risk permium for fully insured benefits)	39,93,322
ii)	Interest Cost	63,44,426
iii)	Expected Return of Assets (-)	-
iv)	Curtailment Cost (+)	-
(v)	Settlement Cost(+)	-
vi)	Past Service Cost	-
vii)	Acturial Gains(-)/Loss(+)	31,26,432
viii)	Appreciation/Depreciation of Plain Assets	-
	Total	1,34,64,180
	Total employer expenses recognized in P & L	1,34,64,180

#### **TABLE-3**

#### **GRATUITY FUND**

Acturial calculation for AS 15 (Rev,2005) for the purpose change in obligation/assets in the period ended 31.03.2014.

#### A. Change in Obligation in the year ended 31.03.2014

SL.	Description	Year 2013-2014
i)	Present value of Defined Benefit Obligation at the beginning of the year	6,70,65,195
ii)	Employee Service Cost (+)	39,93,322
iii)	Interest Cost (+)	63,44,426
iv)	Curtailment Cost (+)	-
V)	Settlement Cost(+)	-
vi)	Plan Amendments	-
vii)	Acquisitions	-
viii)	Acturial Gains(-)/Loss(+)	31,26,432
ix)	Benefit Payments (-)	(66,07,333)
X)	Present Value of DB obligations at the end of the year	7,39,22,042



#### B. Change in Assets

SL.	Change in Assets	Year 2013-2014
i)	Fair value of Plan Assets at the beginning of the year	-
ii)	Acquisition Adjustments	-
iii)	Actual return of Plan Assets (+)	-
iv)	Actual Company Contribution (+)	-
(V)	Benefit Payments (-)	-
vi)	Appreciation/Depreciation of Plan Assets	-
vii)	Fair value Plan Assets at the end of the period	_

# TABLE-4

#### **GRATUITY FUND**

#### Reconciliation of Net Assets / (Liability) recognised in the Balance Sheet as at 31st March, 2014.

SL.	Change in Assets	Year 2013-2014
i)	Net Assets /(Liability) recognised in the Balance Sheet at the	(6 70 65 405)
	beginning of the year	(6,70,65,195)
ii)	Employer Expenses	1,34,65,180
iii)	Employer Contribution	66,07,333
iv)	Acquisitions	-
V)	Net Assets /(Liability) recognised in the	
	Balance Sheet at the end of the year	(7,39,33,042)

#### Summary of Membership Date

SL.	Active Members	31st March 2013	31st March 2014
1)	Number of Employees	3,423	4,017
2)	Total Monthly Salaries (Rs.)	25,33,359	30,25,154
3)	Total Daily Salaries (Rs.)	2,71,361	3,40,621
4)	Avg. Monthly Salary per employees	6,810	7,697
5)	Avg. Daily Salary Per employees (Rs)	89.00	94.00
6)	Average past services (yrs.)	17.06	17.92
7)	Average future services (yrs.)	16.37	15.42
8)	Average age at valuation date (yrs.)	40.90	42.84



	14. Earnings Per Share as per AS 20 of Companies (Accounting Standards) Rules 2006.:		As on 31.03.2013
( <b>1</b> )	Basic		
	(a) Numbers of Equity Shares at the beginning of the year	31,00,000	31,00,000
	(b) Numbers of Equity Shares at the end of the year	31,00,000	31,00,000
	(c) Weighted average number of Equity Shares		
	outstanding during the year	31,00,000	31,00,000
	(d) Face Value of each Equity Shares (Rs)	10	10
	(e) Profit /(Loss) for the year (Rs)	9,92,09,590	8,83,01,279
	(f) Basic Earnings per Share (Rs)	32.00	28.48
(2)	Diluted		
	(a) Dilutive Potential Equity Shares	31,00,000	31,00,000
	(b) Diluted Earnings per Share-[Same as (I)(f) above] (Rs)	32.00	28.48

- 15. Value of Green Leaf produced in the Company's own tea estates is not ascertainable. However, cost of material consumed represents only cost of green leaf purchased from other tea growers.
- 16. Green leaf purchased and consumed during the year 1,05,43,774 kgs. (P.Y. 1,00,74,693 Kgs.)
- 17. Previous year's figures have been regrouped and rearranged, wherever considered necessary.

For P.K. NANDY & ASSOCIATES Chartered Accountants Registration No. 307043E P.K. Nandy Proprietor Membership No. 11505 Kolkata,24th May, 2014

D. Chowdhury Company Secretary Anjan Ghosh Director For and on behalf of the Board

Anuradha Farley Chairman

Somnath Chatterjee Managing Director



# CASH FLOW STATEMENT FOR THE YEAR ENDED 31ST MARCH, 2014

		For the Year	For the Year
		ended 31.03.2014	ended 31.03.2013
		Rs.	Rs.
A)	CASH FLOW FROM OPERATING ACTIVITIES		
	Net Profit before tax and extraordinary items	12,32,91,153	11,50,88,179
	Adjustments for:		
	Depreciation	2,03,70,001	1,86,36,737
	Profit/Loss on Sale of Fixed Assets	(1,315)	1,04,139
	Interest Received	(10,20,861)	(8,98,567)
	Liabilities no longer required written back	(14,29,429)	(6,15,969)
	Interest Paid / Payable	4,82,16,000	6,35,10,898
	Operating Profit before Working Capital Changes	18,94,25,549	19,58,25,417
	Adjustments for:		
	Trade and other Receivables	(3,80,54,704)	(2,28,22,362)
	Inventories	(1,45,27,561)	1,34,85,046
	Trade Payable	(4,77,01,112)	44,69,244
	Cash Generated from Operations	8,91,42,172	19,09,57,345
	Interest Paid	4,82,16,000	6,35,10,898
	Cash flow before extraordinary items	4,09,26,172	12,74,46,447
	Extraordinary Items	-	-
	Net Cash from Operating activities	4,09,26,172	12,74,46,447
B)	CASH FLOW FROM INVESTING ACTIVITIES		
	Purchase of Fixed Assets	(5,17,35,668)	(8,32,54,785)
	Sale of Fixed Assets	87,931	(62,279)
	Interest received	10,20,861	8,98,567
	Net cash used in Investing Activities	(5,06,26,876)	(8,24,18,497)
C)	CASH FLOW FROM FINANCING ACTIVITIES		
,	Proceeds from Long Term Borrowing	94,81,279	(6,69,85,767)
	Proceeds from Short term borrowing	1,93,72,745	(1,42,86,349)
	Net Cash used in Financing Activities	2,88,54,024	(8,12,72,116)
	Net increase in Cash and Cash Equivalents (A+B+C)	1,91,53,320	(3,62,44,166)
	Cash and Cash Equivalents (Opening)	2,14,34,920	5,76,79,086
	Cash and Cash Equivalents (Closing)	4,05,88,240	2,14,34,920

This is the Cash Flow Statement referred to in our report of even date.

#### For P.K. NANDY & ASSOCIATES Chartered Accountants Registration No. 307043E P.K. Nandy Proprietor Membership No. 11505 D Kolkata,24th May, 2014 Com

D. Chowdhury Company Secretary

Anjan Ghosh Director

#### For and on behalf of the Board

Anuradha Farley Chairman

Somnath Chatterjee Managing Director



# **INDEPENDENT AUDITORS' REPORT**

# TO THE BOARD OF DIRECTORS OF B & A LIMITED ON THE CONSOLIDATED FINANCIAL STATEMENTS OF B & A LIMITED AND ITS SUBSIDIARY

#### **Report on the Financial Statements**

 We have examined the accompanying Consolidated financial statements of B & A LIMITED ('the Company') and its Subsidiary ('the Group'), which comprise the Balance Sheet as at 31st March,2014, the Consolidated Statement of Profit and Loss and the Consolidated Cash Flow Statement for the year then ended and a summary of significant accounting policies and other explanatory information.

#### Management's Responsibility for the Financial Statements

2. The Company's Management is responsible for the preparation of these Consolidated financial statements that give a true and fair view of the Consolidated financial position, Consolidated financial performance and Consolidated cash flows of the Company in accordance with the Accounting Standards referred to in Section 211 (3C) of the Companies Act, 1956 ('the Act') read with the General Circular No. 15/2013 dated 13th September, 2013 of the Ministry of Corporate Affairs in respect of Section 133 of the Companies Act,2013. These responsibility includes the design, implementation and maintenance of internal control relevant to the preparation and presentation of the financial statements that give a true and fair view and are free from material misstatement, whether due to fraud or error.

#### **Our Responsibility**

- 3. Our responsibility is to express an opinion on these Consolidated financial statements based on our examination. We conducted our audit in accordance with the standards on Auditing issued by the Institute of Chartered Accountants of India. Those Standards require that we comply with ethical requirements and plan and perform the examination to obtain reasonable assurance about whether the Consolidated financial statements are free from material misstatement.
- 4. An audit involves performing procedures to obtain audit evidence about the amounts and the disclosures in the Consolidated financial statements. The procedures selected depend on the auditor's judgment, including the assessment of the risks of material misstatement of the Consolidated financial statements, whether due to fraud or error. In making those risk assessments, we consider internal control relevant to the Group's preparation and fair presentation of the Consolidated financial statements in order to design audit procedures that are appropriate in the circumstances but not for the purpose of expressing an opinion on the effectiveness of the entity's internal control. An audit also includes evaluating the appropriateness of the accounting policies used and the reasonableness of the accounting estimates made by the Management, as well as evaluating the overall presentation of the Consolidated financial statements.



5. We believe that the audit evidence we have obtained is sufficient and appropriate to provide a basis for our opinion.

#### Opinion

- 6. In our opinion and to the best of our information and according to the explanations given to us, the aforesaid Consolidated financial statements of the Subsidiary give the information required by the Act in the manner so required and give a true and fair view in conformity with the accounting principles generally accepted in India :
  - (i) in the case of the Consolidated Balance Sheet, of the state of affairs of the Group as at 31st March, 2014;
  - (ii) in the case of the Consolidated Statement of Profit and Loss, of the profit of the Group for the year ended on that date;

and

(iii) in the case of the Consolidated Cash Flow Statement, of the cash flows of the Group for the year ended on that date.

#### **Other Matter**

7. We did not audit the financial statements of Subsidiary, whose financial statements reflect the Group's share of total assets of Rs.3,531.88 Lakhs as at 31st March, 2014 and the Group's share of total revenues of Rs.4,070.06 Lakhs for the year ended on that date, and net cash inflows amounting to Rs.7.98 Lakhs for the year ended on that date and the Group's share of profit of Rs.149.91 Lakhs for the year ended that date as considered in the Consolidated Financial Statements. These financial statements and other financial information have been audited by other auditors whose reports have been furnished to us, and our opinion, in so far as it relates to the amounts and disclosures included in respect of this subsidiary, is based solely on the reports of the other auditors. Our opinion is not qualified in respect of this matter.

For P. K. Nandy & Associates Chartered Accountants Registration No. 307043E P. K. Nandy Proprietor Membership No. 11505

Kolkata, 24th May, 2014

B&A Limited (B



# **BALANCE SHEET AS AT 31ST MARCH, 2014**

		Note	As	at		As at
		No.	31st Mar	ch, 2014	319	st March, 2013
I.	EQUITY AND LIABILITIES Shareholder's Funds		Rs.	Rs.	Rs.	Rs
	Share Capital Reserves and Surplus	2 3	3,10,00,000 67,60,55,190		3,10,00,000 58,12,34,798	
	Forfeited Shares Non-Current Liabilities			70,70,55,190 1,97,500		61,22,34,798 1,97,500
	Long-term Borrowings Deferred tax Liabilities (Net) Other Long Term Liability Long-term Provisions	4 5 6 7	10,39,04,961 3,11,90,443 10,67,984 6,09,25,919		13,40,72,879 2,36,56,727 10,67,984 5,89,33,697	
	Current Liabilities			19,70,89,307		21,77,31,287
	Short-term Borrowings Trade Payables Other current Liabilities Short-term provisions	8 9 10 11	26,21,89,317 15,73,81,648 8,31,75,286 5,12,17,419		24,39,05,536 17,89,30,991 7,56,51,981 6,03,34,984	
	Minority Interest TOTAL			55,39,63,670 <u>3,17,11,277</u> 1,49,00,16,944		55,88,23,492 2,78,74,316 1,41,68,61,393
II.	ASSETS Non-current Assets					
	Fixed Assets Tangible Assets Intangible Assets	12 12	99,40,71,552 <u>8,91,647</u> 99,49,63,199		96,58,74,398 <u>6,52,524</u> 96,65,26,922	
	Capital work-in-Progress Non-current Investments Long Term Loans and Advances	13 14	57,62,109 4,88,980 10,98,20,868		55,41,059 4,88,980 11,42,49,880	
	Current Assets			1,11,10,35,156		1,08,68,06,841
	Inventories Trade Receivables Cash and Cash Equivalents Short-term Loans and Advances Other Current Assets	15 16 17 18 19	14,46,79,633 10,09,48,896 5,21,10,209 7,38,25,955 74,17,095		13,44,36,807 8,36,64,800 3,21,58,856 7,23,64,056 74,30,033	
	TOTAL nificant Accounting Policies tes to the Accounts	1 28		<u>37,89,81,788</u> 1,49,00,16,944		<u>33,00,54,552</u> 1,41,68,61,393

The Schedules referred to above form an integral part of the Balance Sheet

 This is the Balance Sheet referred to in our Report of even date.

 For P.K. NANDY & ASSOCIATES

 Chartered Accountants

 Registration No. 307043E

 P.K. Nandy

 Proprietor

 Membership No. 11505
 D. Chowdhury

 Kolkata, 24th May, 2014
 Company Secretary

For and on behalf of the Board Anuradha Farley Chairman

> Somnath Chatterjee Managing Director

> > ANNUAL REPORT 2014 5

55



## STATEMENT OF PROFIT AND LOSS

	Note No.	For the year ended 31.03.2014 Rs.	For the year ended 31.03.2013 Rs.
Revenue from operations	20	1,40,74,21,129	1,30,59,91,935
Other Income	21	87,92,799	79,40,481
		1,41,62,13,928	1 <u>,31,39,32,416</u>
Total Revenue			
Expenses			
Cost of material consumed	22	50,74,83,700	44,95,99,427
Change in Inventories of finished goods			
and work - in progress	23	(1,22,90,021)	94,71,194
Employee benefit expenses	24	34,18,25,660	31,41,98,231
Financial Cost	25	7,38,14,721	8,53,72,667
Depreciation and Amortization expenses	26	2,75,08,262	2,55,24,183
Other Expenses	27	33,02,37,089	31,01,42,067
		1,26,85,79,411	1,19,43,07,769
Profit/(Loss) before Taxation		14,76,34,517	11,96,24,647
Provision for Income Tax		(2,59,00,000)	(2,38,64,424)
Provision for Deferred Taxation		(75,33,716)	(73,12,768)
Profit/(Loss) after Taxation		11,42,00,801	8,84,47,455
Add/(Less) Minority Interest		(38,36,961)	(41,422)
Add/(Less): Stock Reserve		(1,28,025)	1,32,456
		11,02,35,815	8,85,38,489
Earnings per Share(Basic & Diluted)		35.56	28.56
Significant Accounting Policies	1		
Notes to the Accounts	28		

The Notes to Accounts referred to above form an integral part of the Statement of Profit & Loss

Anjan Ghosh

Director

This is the Statement of Profit and Loss referred to in our Report of even date.

For P.K. NANDY & ASSOCIATESChartered AccountantsRegistration No. 307043EP.K. NandyProprietorMembership No. 11505Kolkata, 24th May, 2014Company Secretary

For and on behalf of the Board Anuradha Farley Chairman Somnath Chatterjee Managing Director



# SIGNIFICANT ACCOUNTING POLICES AND NOTES TO THE ACCOUNTS

#### NOTE NO.1

#### a) FIXED ASSETS

#### Tangible Assets:-

- i) Land & Plantations, Buildings, Plant & Machinery, Electrical Installations and Vehicles situated at the B & A Ltd's tea estates were revalued as at 31st December, 1993, at net replacement cost by approved valuers appointed for the purpose. The resultant incremental effect in the value of the related fixed assets arising from the aforesaid revaluation over and above the increase which had arisen as a result of prior revaluation of the Company's Land and Plantations, Buildings and Plant & Machinery at the tea estates on 1st.April,1985 at net replacement cost was transferred to Revaluation Reserve.
- ii) Fixed Assets of B&A Packaging India Limited have not been revalued.
- iii) Other Fixed Assets items [ i.e. items not covered by revaluation referred to in (i) above] are stated at cost.
- iv) Additions to assets [referred to in (i) above] subsequent to the date of revaluation are stated at cost.
- v) Assets acquired on hire purchase are capitalised at cash cost.
- vi) Expenditure on Replanting and Replacement are capitalised under Land & Plantations as per consistent policy of the company.

#### Intangible Assets :-

The expenses of computer software installed at the company's gardens, corporate office and head office have been capitalised.

#### b) CAPITAL WORK-IN-PROGRESS

These are stated at cost which includes payments for availing facilities in connection with the workin-progress

#### c) **DEPRECIATION**

- i) Depreciation on Fixed Assets of B & A Ltd, upto 31.3.85 has been provided for on Written Down Value Method.
- ii) From 1st.April,1985 depreciation on Fixed Assets covered by revaluation referred to in a(i) above is calculated on their revalued amounts on the Straight Line Method at rates specified in Schedule XIV to the Companies Act,1956 and accordingly includes additional depreciation charge. An amount equivalant to the aforesaid additional depreciation charge is transferred to the credit of the year's Profit and Loss Account from Revaluation Reserve.



# SIGNIFICANT ACCOUNTING POLICES AND NOTES TO THE ACCOUNTS

Depreciation on other assets [i.e. items not covered by revaluation referred to in a (i) above] is calculated on Straight Line Method at rates specified in Schedule XIV to the Companies Act, 1956.

#### d) INVESTMENTS

Investments in Shares are stated at cost less adjustment for permanent dimunition in value thereof to the extent determined. Profit /Loss on disposals of such investment are recognised as income/ expenditure.

#### e) INVENTORIES

Inventories are valued as under:

- Stores and Spare Parts : At lower of cost (determined under weighted average method) and net realisable value.
- Work-in-Progress : Valued at a percentage of the cost or realisable price whichever is lower.
- Finished Goods : Valued at cost or realisable price whichever is lower.

#### f) FOREIGN CURRENCY TRANSACTIONS

Sales and expenditure in foreign currency are translated at rupee value at rates ruling on the date of transactions.

#### g) RETIREMENT BENEFITS

- i) Gratuity accounted for on the basis of actuarial valuation.
- ii) Provident funds payments are accounted for on accrual basis with contribution to recognised funds.

#### h) SALES

Gross Sales are inclusive of excise duty and sales tax and recognised on passing of property in goods i.e. delivery as per terms of sale or on completion of auction in case of auction sales.

#### i) RECOGNITION OF INCOME AND EXPENDITURE IN CONSOLIDATED ACCOUNTS

- i) Items of Income are recognised on accrual basis except Dividend,Refund of Government dues, Taxes and sundry receipts which are treated on cash basis.
- ii) Items of Expenditure are recognised on accrual basis.

#### j) RESEARCH AND DEVELOPMENT

Contribution made to approved Research & Development Associations are charged on accrual basis.

B&A Limited (B



# NOTES TO THE ACCOUNTS

	As at	As at
	31.03.2014	31.03.2013
	Rs.	Rs.
2. SHARE CAPITAL		
Authorised		
50,00,000 Equity Shares of Rs. 10/- ead	ch 5,00,00,000	5,00,00,000
5,00,000 Redeemable Cumulative Pre	eference	
Shares of 100/ - each	5,00,00,000	5,00,00,000
	10,00,000	10,00,00,000
Issued, Subscribed and Fully Paid		
31,00,000 Equity Shares of Rs. 10/- ead	ch <b>3,10,00,000</b>	3,10,00,000
fully Subscribed and paid up		

# 3. RESERVES AND SURPLUS

	Balance as at 01.04.2013	Additions	Deductions	Balance as at 31.03.2014
	Rs.	Rs.	Rs.	Rs.
Capital Reserve	1,24,27,906	-	-	1,24,27,906
Securities Premium	10,01,49,818	-	_	10,01,49,818
Revaluation Reserve	23,36,78,839	-	30,84,004	23,05,94,835
General Reserve	2,01,53,307	99,20,959	_	3,00,74,266
Profit & Loss Account	21,48,24,928	8,79,83,437	_	30,28,08,365
	58,12,34,798	9,79,04,396	30,84,004	67,60,55,190
Note:-		31.03.2013		31.03.2014
Opening Surplus		14,41,83,680		21,48,24,928
Surplus as per Profit & Loss Sta	tement	8,85,38,489		11,02,35,815
Less: Proposed Dividend		(77,50,000)		(1,05,40,125)
Provosion Tax on Proposed	Dividend	(13,17,113)		(17,91,294)
Transfer to General Reserve	9	(88,30,128)		(99,20,959)
		21,48,24,928		30,28,08,365

ANNUAL REPORT 2014 59



# NOTES TO THE ACCOUNTS

	As at	As at
	31.03.2014	31.03.2013
	Rs.	Rs.
4. LONG TERM BORROWINGS		
SECURED		
Term Loans		
From United Bank Of India	2,44,00,828	4,26,19,212
Secured by hypothecation of existing and future current assets including tea crop, with United Bank of India and		
additionally secured by Equitable Mortgage of Fixed Assets		
situated at the Tea Estates and at Kolkata (2/C, Hastings		
Park Road,Kolkata-27) of the Company, besides the personal		
guarantee of a director. (re-payable within,2019)		
From State Bank of India :	2,75,76,837	4,13,76,837
(i) Secured by 1st charge over the entire Plant and		
Machinery and other fixed Assets pertaing to the Flexible		
Packaging Material project and also collaterally secured by a) Extension of charge over Factory Land, Building,	:	
Plant & Machinery		
b) Equitable mortgage of Flat no.1 & 2 3rd Floor at		
55/24 Bimannagar, Rajarhat, North 24 Parganas in the name of Barooahs & Associates Pvt.Ltd.		
c) Corporate Guarantee of Barooahs & Associates		
Pvt.Ltd.		
ii) Term of Repayment in Quarterly Instalments each of Rs.34.50 Lac		
From Tea Board	_	48,76,980
Secured / to be secured by assets purchased under the		
Tea Board Hire Purchase Scheme.		
(re-payable within December,2014)		
From Karur Vysya Bank	4,72,96,528	_
Secured by hypothecation of a Flat of the Company situated		
at Kolkata (113,Park Street,9th Floor, Kolkata - 700016). (re-payable within,2016)		
Auto Loans	86,821	1,36,018
Secured by hypothecation of vehicles purchased.	00,021	1,00,010
UNSECURED		
From Public by way of Fixed Deposits	45,43,947	1,92,63,832
Loan from a Company	-	2,04,00,000
From a Director		54,00,000
	1 <u>0,39,04,961</u>	13,40,72,879

B&A Limited B



# NOTES TO THE ACCOUNTS

	As at 31.03.14 Rs.	As at 31.03.13 Rs.
5. DEFERRED TAX LIABILITY		
Deferred Tax (Liabilities)	5,54,70,899	4,51,06,773
Being Tax Impect etc.		
Deferred Tax (Assets)		
Being Tax Impect etc.	(2,42,80,456)	(2,14,50,046)
Net Deferred Tax Liability	3,11,90,443	2,36,56,727
6. OTHER LONG TERM LIABILITIES		
Trade Payable	10,67,984	10,67,984
	10,67,984	10,67,984
7. LONG TERM PROVISIONS		
Provision for Gratuity	6,09,25,919	5,89,33,697
	6,09,25,919	5,89,33,697
8. SHORT-TERM BORROWINGS		
Working Capital Loan		
United Bank of India (Cash Credit and Over Draft Accounts)	17,04,78,564	15,90,47,770
Secured by hypothecation of existing and future current		
assets including tea crop, with United Bank of India and		
additionally secured by Equitable Mortgage of Fixed Assets situated at the Tea Estates, besides personal guarantee		
of a director.		
State Bank of India :	8,92,36,090	7,94,56,451
(Secured by hypothecation of Company's entire stocks and		
book debts.)		
Buyer's Credit	24,74,663	54,01,315
(Secured by hypothecation of Company's current assets)		
	26,21,89,317	24,39,05,536
9. TRADE PAYABLES		
Short Term Liabilities	14,96,86,109	17,14,57,143
Other Payable	76,95,539	74,73,848
	15,73,81,648	17,89,30,991

ANNUAL REPORT 2014

61



# NOTES TO THE ACCOUNTS

	As at <u>31.03.14</u> Rs.	As at <u>31.03.13</u> Rs.
10. OTHER CURRENT LIABILITIES		
Current Liabilities on Long - Term Debts From United Bank of India Secured by hypothecation of existing and future current assets including tea crop, with United Bank of India and additionally	3,04,83,000	3,02,25,000
secured by Equitable Mortgage of Fixed Assets situated at the Tea Estates and at Kolkata (2/C,Hastings Park Road,Kolkata-27) of the Company, besides the personal guarantee of a director.		
From Karur Vysya Bank Secured by hypothecation of a Flat of the Company situated at Kolkata (113,Park Street,9th Floor, Kolkata - 700016) (re-payable within ,2016)	2,66,66,668	_
<ul> <li>From State Bank of India : <ul> <li>(i)) Secured by 1st charge over the entire Plant and Machinery and other fixed Assets pertaing to the Flexible Packaging Material project and also collaterally secured by : <ul> <li>a) Extension of charge over Factory Land, Building, Plant &amp; Machinery</li> <li>b) Equitable mortgage of flat no.1 &amp; 2 3rd Floor at 55/24 Bimannagar, Rajarhat, North 24 Parganas in the name of Barooahs &amp; Associates Pvt.Ltd.</li> <li>c) Corporate Guarantee of Barooahs &amp; Associates Pvt.Ltd.</li> </ul> </li> <li>ii) Term of Repayment in Quarterly Instalments each of Rs.34.50 Lac</li> </ul></li></ul>	1,43,17,471	1,45,26,010
From Indusind Bank Secured by hypothecation of a Flat of the Company situated at Kolkata (6,Dover Road, Flat No.4B, Kolkata - 700019).	-	1,80,00,000
Loan From Others	10,801	10,801
Deferred Sales Tax	8,23,134	8,23,134
Other Statutory Dues Loan For Vehicles (Instalments not yet due)	18,84,345 55,86,940	20,89,282 94,96,160
Unclaimed Dividend	34,02,927	4,81,594
	8,31,75,286	7,56,51,981
11. SHORT TERM-PROVISIONS		
Provision for Gratuity	1,51,03,056	1,08,32,805
Provision for Income Tax (Net)	2,37,82,944	4,04,35,066
Proposed Dividend	1,05,40,125	77,50,000
Provision for tax on Proposed Dividend	17,91,294	13,17,113
	5,12,17,419	6,03,34,984

NOTES TO THE ACCOUNTS

B&A Limited (BA



<b>12. FIXED ASSETS</b>	S									
		GROSS BLOCK	BLOCK			DEPRE	DEPRECIATION		NET	NET BLOCK
Description of Assets	Original/ Revalued Cost as at 01.04.2013	Additions during the year	Sale/ Adjustments during the year	Total as at 31.03.2014	Up to 01.04.2013	For the year	Disposal/ Adjustments during the year	Total as at 31.03.2014	As at 31.03.2014	As at 31.03.2013
	Rs.	Rs.	Rs.	Rs.	Rs.	Rs.	Rs.	Rs.	Rs.	Rs.
TANGIBLE ASSETS										
GOODWILL	66,37,551	I	I	66,37,551	I	I	I	I	66,37,551	66,37,551
LEASEHOLDLAND	33, 14, 431	I	I	33,14,431	I	I	I	I	33,14,431	33,14,431
LAND & PLANTATIONS	38,65,53,633	1,96,46,387	I	40,62,00,020	I	I	I	I	40,62,00,020	38,65,53,633
BUILDINGS	39,42,39,422	1,81,33,081	I	41,23,72,503	9,08,21,200	89,50,708	I	9,97,71,908	31,26,00,595	30,34,18,222
PLANT & MACHINERY	38,89,95,985	1,19,97,500	I	40,09,93,485	20,35,56,430	1,26,39,677	I	21,61,96,107	18,47,97,378	18,54,39,555
<b>ELECTRICAL INSTALLATION</b>	5,62,25,271	35,07,163	I	5,97,32,434	2,30,70,483	23,56,799	I	2,54,27,282	3,43,05,152	3,31,54,788
VEHICLES	5,77,46,595	12,10,968	3,43,555	5,86,14,008	3,09,11,174	39,57,623	3,26,377	3,45,42,420	2,40,71,588	2,68,35,421
OFFICE EQUIPMENT	59,54,290	8,76,761	I	68,31,051	31,62,896	3,92,872	I	35,55,768	32,75,283	27,91,394
COMPUTER	57,84,322	8,09,316	1,65,170	64,28,468	32,43,544	5,25,898	1,54,532	36,14,910	28,13,558	25,40,778
FURNITURE & FITTINGS	2,67,81,797	23,66,949	6,80,478	2,84,68,268	1,15,93,172	14,40,778	6,21,678	1,24,12,272	1,60,55,996	1,51,88,625
INTANGIBLE ASSETS										
COMPUTER SOFTWARE	14,30,689	5,67,034	I	19,97,723	7,78,165	3,27,911	I	11,06,076	8,91,647	6,52,524
TOTAL	1,33,36,63,986	5,91,15,159	11,89,203	1,39,15,89,942	36,71,37,064	3,05,92,266	11,02,587	39,66,26,743	99,49,63,199	96,65,26,922
Previous Year	1,13,45,56,768	19,98,68,476	7,61,258	1,33,36,63,986	33,92,48,276	2,86,08,186	7,19,398	36,71,37,064	96,65,26,922	

Accounting Policies of Depreciation refer to Note No28. 1(C)

Note :

63



# NOTES TO THE ACCOUNTS

	As at <u>31.03.2014</u> Rs.	As at <u>31.03.2013</u> Rs.
13. NON CURRENT INVESTMENTS		
Other Investments Shares (Quoted at Cost)		
91 Equity shares of Rs.10/-each fully paid up in ICICI Bank Ltd. Shares (Unquoted at Cost)	4,980	4,980
250 Shares of Rs.100/-each fully paid up in Assam Financial Corporation	25,000	25,000
<ul><li>18000 Equity Shares of Rs.10/-each fully paid up in Heritage North East P. Ltd.</li><li>9800 Equity Shares of Rs.10/-each fully paid up</li></ul>	3,60,000	3,60,000
in Kaziranga Golf Club Pvt.Ltd. National Savings Certificate (VI Issue)	98,000	98,000
(Lodged With Excise Authorities)	1,000	1,000
	4,88,980	4,88,980
Quoted Investments - Market value of Rs. 1,13,295/- (Previous Year Rs. 92,911/-) Other Unquoted Investments	4,980 4,84,000 4,88,980	4,980 4,84,000 4,88,980
<b>14. LONG-TERM LOANS AND ADVANCES</b> (Unsecured, Considered good) Other Loans and Advances Security Deposits	10,57,10,186 <u>41,10,682</u> 10,98,20,868	11,08,43,825 34,06,055 11,42,49,880
<b>15. INVENTORIES</b> [ For valuation of Inventories refer to Note No 1(e)]		
Stock of Tea	1,92,79,794	73,92,000
Stock of Stores at Garden	4,69,32,516	4,40,04,923
Raw Materials (paper)	5,00,70,080	5,50,44,868
Finished Goods (Paper Sacks)	2,20,08,667	1,61,77,157
Work In Progress	63,88,576	1,18,17,859
	14,46,79,633	13,44,36,807

B&A Limited B



# NOTES TO THE ACCOUNTS

		As at 31.03.2014 Rs.	As at <u>31.03.2013</u> Rs.
16.	TRADE RECEIVABLES		
	(Unsecured, Considered good)		
	Outstanding for a period		
	exceeding six months	1,23,25,500	92,52,326
	Others	8,86,23,396	7,44,12,474
		10,09,48,896	8,36,64,800
17.	CASH AND CASH EQUIVALENTS		
	Cash on Hand	8,32,238	9,04,837
	Balance with Scheduled Banks		
	In Current Accounts	3,02,02,890	1,48,37,649
	In Marginal Deposit Accounts	1,55,674	1,55,674
	In Unpaid Dividend Accounts	8,05,733	5,92,271
	Other Bank Balances		
	In Fixed Deposits(incl. accrued int.) more than		
	twelve months maturity	82,43,816	51,13,270
	In Other Term Deposit Accounts	10,17,711	8,37,271
	LC & BG Margin Money with SBI	1,08,52,147	97,17,884
		5,21,10,209	3,21,58,856
18.	SHORT-TERM LOANS AND ADVANCES		
	(Unsecured, Considered good)		
	Other Loans and Advances	7,38,25,955	7,23,64,056
		7,38,25,955	7,23,64,056
19.	OTHER CURRENT ASSETS		
	Subsidies receivable from Government	6,47,631	_
	Balance with Central Excise Authorities (Duty Drawback)	35,55,481	35,55,481
	Deferred Expenditure (Interest on Hire Purchase)	5,87,972	12,83,541
	Miscellaneous Deposits	26,26,011	25,91,011
		74,17,095	74,30,033

ANNUAL REPORT 2014

65



			e Year 1.03.2014		r the Year 31.03.2013
		Rs.	Rs.	Rs.	Rs.
20.	<b>REVENUE FROM OPERATION</b>				
	Sales - Tea- Gross		1,00,82,64,286	1	,00,29,48,057
	Sale Paper Sacks -Gross	43,61,46,068		33,43,24,729	
	Less: Excise Duty	3,69,89,225		3,12,80,851	
	Sale Paper Sacks -Net		39,91,56,843		30,30,43,878
			1,40,74,21,129	1	,30,59,91,935
21.	OTHER INCOME				
	Interest Received		20,77,595		13,85,119
	Sundry Receipts		7,75,097		32,27,968
	Insurance Claims		25,48,769		9,03,952
	Sale of Green Leaf		-		5,28,412
	Replanting Subsidy		16,19,079		8,32,092
	Rent Received		3,42,830		3,42,830
	Profit on sale of assets		-		1,04,139
	Liabilities no longer required written back		14,29,429		6,15,969
			87,92,799		79,40,481
22.	COST OF MATERIAL CONSUMED				
	Purchase of Green Leaf		22,52,12,593		22,53,59,509
	Raw Materials Consumption- Paper		28,22,71,107		22,42,39,918
			50,74,83,700		44,95,99,427
23.	CHANGE IN INVENTORIES				
	(Decrease)/increase in stock-Tea		1,18,87,794		1,39,67,876
	(Decrease)/increase in stock-Paper		4,02,227		(44,96,682)
			1,22,90,021		94,71,194
24.	EMPLOYEE BENEFITS				
	Salaries, Wages, Bonus and Gratuity		27,79,28,157		25,35,09,042
	Contribution to Provident & Other Fund	ł	2,53,90,194		2,49,11,532
	Labour and Staff Welfare		3,85,07,309		3,57,77,657
25.	FINANCIAL COST		34,18,25,660		31,41,98,231
	Interest and Financial Charges		7,38,14,721		8,53,72,667
			7,38,14,721		8,53,72,667





# NOTES TO THE ACCOUNTS

		For the ended 31			or the Year d 31.03.2013
		Rs.	Rs.	Rs.	Rs.
26.	DEPRECIATION & AMORTIZATION EXPENSES				
	Depreciation		3,05,92,266		2,86,08,187
	Less: Transferred from				
	Revaluation Reserve		(30,84,004)		(30,84,004)
			2,75,08,262		2,55,24,183
27.	OTHER EXPENSES Manufacturing Expenses:-				
	Consumption of Stores				
	and Spares parts	4,96,21,471		4,24,23,469	
	Repairs to Buildings	91,59,324		90,85,788	
	Repairs to Machinery	1,54,97,522		1,38,03,672	
	Power and Fuel	7,79,55,524		7,77,39,551	
	Cess on Tea	28,64,927		28,79,586	
			15,50,98,768		14,59,32,066
	Selling and Distribution Expenses:- Freight, Brokerage & Selling Expenses		6,08,30,838		5,56,82,497
	Establishment Expenses:-		0,00,00,000		5,50,02,457
	Rent, Hire & Service Charges		22,50,555		19,02,824
	Rates, Taxes & Association	4 40 70 077	22,00,000	1 15 41 057	10,02,024
	Subscription Travelling & Conveyance	1,10,78,877		1,15,41,957	
	Professional Charges	1,34,88,384		1,66,01,464	
	Vehicle Running & Maintenance	1,71,88,043 1,71,62,185		1,02,59,669 1,65,98,587	
	Insurance	43,66,926		40,43,957	
	Miscellaneous Expenses	3,27,34,142		3,50,42,546	
	Loss on Sale of Assets	1,315			
	Directors Fees and Expenses	2,94,000		2,87,000	
	Auditors Remuneration	3,01,124		3,01,124	
	Carriage Inward & Outward	60,38,649		37,78,055	
	Sales Tax	93,45,912		77,51,459	
	Bad Debt written of	57,371	11,20,56,928	4,18,862	10,66,24,680
			33,02,37,089	.,	31,01,42,067
			33,02,37,009		51,01,42,007

ANNUAL REPORT 2014

67



#### NOTE NO.28

- 1. Principles of consolidation of Financial Statements:
  - a) The Subsidiary Company considered in the Financial Statements is as follows:

Name	:	B&A Packaging India Limited
Percentage (%)	:	71.66%

- b) The Consolidated Financial Statements of the Company and its subsidiary are combined on a line by line basis by adding together the book value of like items of assets, liabilities, income and expenditure, after fully eliminating intra group balances, intra group transaction and any unrealised profit included therein.
- c) The Consolidated Financial Statements have been prepared using uniform accounting policies for like transactions and are presented, to the extent possible, in the same manner as the Parent Company's separate financial statements except as described in Note No.1.
- 2. Estimated amount of contracts remaining to be executed on capital account and not provided for Rs. NIL (Previous year Rs. NIL).

		Current year	Previous year
		Rs.	Rs.
3.	Contingent Liabilities		
	<ul> <li>For Bank Guarantee</li> </ul>	-	77,053
	<ul> <li>For Sales Tax</li> </ul>	-	75,15,051
	<ul> <li>Liability for Excise Duty</li> </ul>	11,27,944	11,27,944
	<ul> <li>Liability for Land Revenue</li> </ul>	5,59,746	14,20,304
4.	Value of Stores & Spare parts consumed – Indeginous – Imported	16,63,81,209 11,11,03,351	14,68,21,440 12,24,81,408
5.	Earning in Foreign exchange Value of Export at F.O.B (Net)	57,70,691	1,58,11,384
6.	Expenditure in Foreign Currency		
	Foreign Travel	14,13,748	33,27,152
	Import of Raw Materials (CIF basis)	12,64,40,060	9,13,43,935



# NOTES TO THE ACCOUNTS

- 7. In terms of Industrial policies of 1986 and 1989 declared by the Govt. of Orissa, B&A Packaging India Limited had opted for Sales Tax Deferment Scheme upto 30th November,1996 and the deferred Sales Tax balance stands at Rs.8,23,134 (As on 31.03.2013 Rs. 8,23,134)
- 8. Earnings Per Share as per AS 20 issued by the Companies Accounting Standared Rule, 2006.

Profit after Taxation (Rs.)	11,02,35,815
No. of Equity Shares	31,00,000
Earnings per Share (Rs.)	35.56
(Basic & diluted)	

9.	Minority Interest	As on 31.03.2014 Rs.	As on 31.03.2013 Rs.
	Interest in Share Capital Add:	1,40,56,710	1,40,56,710
	Interest in Reserve & Surplus	55,21,435	55,21,435
	Interest in P L Cr. Balance Interest in Revenue Reserve	71,97,450 10,98,721	71,56,028 10,98,721
	Share of Profit /(Loss)	<u>38,36,961</u> <u>3,17,11,277</u>	41,422 2,78,74,316

10. Previous Year's figures have been regrouped and rearranged, wherever considered necessary.

For P.K. NANDY & ASSOCIA Chartered Accountants Registration No. 307043E P.K. Nandy Proprietor	ATES		For and on behalf of the Board Anuradha Farley Chairman
Membership No. 11505	<b>D. Chowdhury</b>	Anjan Ghosh	Somnath Chatterjee
Kolkata, 24th May, 2014	Company Secretary	Director	Managing Director

ANNUAL REPORT 2014 69



# CASH FLOW STATEMENT FOR THE YEAR ENDED 31ST MARCH, 2014

	For the Year ended 31.03.2014	For the Year ended 31.03.2013
	Rs.	Rs.
A) CASH FLOW FROM OPERATING ACTIVITIES		
Net Profit before tax and extraordinary items Adjustments for:	14,76,34,517	11,96,24,647
Depreciation	2,75,08,262	2,55,24,183
Profit/Loss on Sale of Fixed Assets	-	1,04,139
Interest Received	(20,77,595)	(13,85,119)
Liabilities no longer required written Back	(14,29,429)	(6,15,969)
Interest Paid / Payable	7,38,14,721	8,53,72,667
Operating Profit before Working Capital Changes Adjustments for:	24,54,50,476	22,86,24,548
Trade and other Receivables	(1,43,04,045)	(4,20,72,161)
Inventories	(1,03,70,851)	(1,10,15,361)
Trade Payable	(6,54,76,676)	3,44,52,842
Cash Generated from Operations	15,52,98,904	20,99,89,868
Interest Paid	7,38,14,721	8,53,72,667
Cash flow before extraordinary items	8,14,84,183	12,46,17,201
Extraordinary Items		
Net Cash from Operating activities	8,14,84,183	12,46,17,201
B) CASH FLOW FROM INVESTING ACTIVITIES		
Purchase of Fixed Assets	(5,93,36,209)	(9,57,13,496)
Sale of Fixed Assets	86,616	(62,279)
Interest received	20,77,595	13,85,119
Net cash used in Investing Activities	(5,71,71,998)	(9,43,90,656)
C) CASH FLOW FROM FINANCING ACTIVITIES		
Proceeds from Long Term Borrowing	(3,01,67,918)	(6,89,65,543)
Proceeds from Short term borrowing	2,58,07,086	47,68,900
Net Cash used in Financing Activities	(43,60,832)	(6,41,96,643)
Net increase in Cash and Cash Equivalents (A+B+C	1,99,51,353	(3,39,70,098)
Cash and Cash Equivalents (Opening)	3,21,58,856	6,61,28,954
Cash and Cash Equivalents (Closing)	5,21,10,209	3,21,58,856

This is the Cash Flow Statement referred to in our report of even date

For P.K. NANDY & ASSOCIATES Chartered Accountants Registration No. 307043E P.K. Nandy			For and on behalf of the Board Anuradha Farley Chairman
Proprietor Membership No. 11505 Kolkata, 24th May, 2014	<b>D. Chowdhury</b> Company Secretary	Anjan Ghosh Director	Somnath Chatterjee Managing Director



# SUBSIDIARY COMPANY

# STATEMENT REGARDING SUBSIDIARY COMPANY PURSUANT TO SECTION 212 OF THE COMPANIES ACT, 1956

	Name of Subsidiary Company Holding Company's Interest	B&A Packaging India	Limited	
	<ul><li>i) Number of Shares and face value</li><li>ii) Extent of Holding</li></ul>	35,54,829 Equity Sh 71.66%	ares of I	Rs. 10/- each
3.	Net aggregate amount of Subsidiary's Profit/(Loss) dealt	in the Holding Com	pany's	Account :
	i) Profit/(Loss) for subsidiary's financial year ended 31st Ma	rch, 2014	Rs.	1,07,42,702
	ii) Profit/(Loss) for its previous financial year since it become	e a Subsidiary	Rs.	4,14,95,527
			Rs.	5,22,38,229
4.	Net aggregate amount of Subsidiary's Profit/(Loss) not de	ealt in the Holding Co	ompany <sup>:</sup>	's Accounts:
	i) For the Subsidiary's financial year ended 31st March 201	1	NII	

- i) For the Subsidiary's financial year ended 31st March, 2014 NIL NIL
- ii) Profit / (Loss) for its previous financial Period since it became a Subsidiary.

#### STATEMENT PURSUANT TO DIRECTION UNDER SECTION 212(8) OF THE COMPANIES ACT, 1956 ISSUED BY THE MINISTRY OF CORPORATE AFFAIRS VIDE GENERAL CIRCULAR NO. 2/2011 DATED 8TH FEBRUARY, 2011

Name of the Subsidiary Company :					
a)	Share Capital :	Rs.	4,98,02,500		
b)	Reserves :	Rs.	6,23,01,548		
c)	Total Assets :	Rs.	35,31,87,502		
d)	Total Liabilities :	Rs.	24,10,83,554		
e)	Detail of investments :	Rs.	NIL		
(Except in case of investment in subsidiaries)					

#### B&A Packaging India Limited


f)	Turnover :	Rs.	44,16,92,107
g)	Profit/(Loss) before Tax	: Rs.	2,43,43,364
h)	Provision for Tax :	Rs.	93,52,153
i)	Profit/(Loss) after Tax :	Rs.	1,49,91,211
j)	Proposed Dividend :	Rs.	12,40,125

For and on behalf of the Board Anuradha Farley Chairman

Kolkata The 24th May, 2014

D. Chowdhury Company Secretary Anjan Ghosh Director

Somnath Chatterjee Managing Director



İ	(BA)				
I	B & A Ltd				
	CIN: L01132AS1915PLC000200				
ļ	Registered Office- Indu Bhawan, MG Road				
ļ	Jorhat, Assam- 785001				
ļ	Corporate Office- 113, Park Street, Kolkata- 700016				
ļ	Phone 033 2265 7389, Fax 033 2265 1388				
ļ	Email : investorrelations@bandaltd.in, Website : www.barooahs.com				
	ECS MANDATE FORM				
ł	То				
ł	MCS Share Transfer Agent Ltd 12/1/5, Manohorpukur Road (Ground floor)				
ł	Kolkata- 700026				
ł	Phone : 033 4072-4051 (3 lines)				
ł	Fax: 033 4072 4050, Email- mcssta@rediffmail.com Ref: Payment of Dividend				
ł	Please Tick One :				
i	I wish to participate in the Electronic Clearing Service (ECS) introduced by Reserve Bank of India.				
і Щ	I do not wish to porticipate in the ECC. However, kindly print the bank particulars eiver below on the Dividend				
ЩЩ	Warrant being sent to me.				
TEAR HERE	1) Name of the Holder (in block letter)       :				
Ē	3) Particulars of Bank :				
i	a) Name of the Bank :				
ł	b) Branch Address : c) 9 digit Code Number of the Bank &				
i	Branch as appearing in the MICR				
i	Cheque issued by the Bank				
i	(Please attach a photocopy or blank cancelled cheque issued by your Bank relating to your above account for verifying accuracy of the Code No.)				
i	d) Account Type (Please Tick) : Savings Current Cash Credit				
i	e) Ledger Folio No. of your				
i	Bank Account (if any) : f) Account No. :				
i	I hereby declare that the particulars above given are correct and complete. I undertake to inform any subsequent				
i	changes in my above particulars before the relevant book closure dates. If the payment is delayed or not effected at all for any reason(s) beyond the control of the Company, I wound not hold the Company responsible.				
i					
i					
i	Place : Signature of the First Holder				
i	NOTES:				
i	<ol> <li>Please ensure that the details submitted by you are correct as any error therein could result in the dividend payment to be</li> </ol>				
i	credited to a wrong account.				
i	<ol> <li>Attach a xerox copy of a cheque or blank cancelled cheque of your bank for ensuring accuracy of the banks name, branch name and code number.</li> </ol>				
i	3) The 9 digit code number of your bank and branch is mentioned on the MICR band next to the Cheque number.				
i	<ol> <li>Members desirous to participate in ECS/to get bank particulars printed in the dividend warrant are requested to complete this form and send to registrar at the above mentioned address on or before 19th September, 2014</li> </ol>				
i	<ul> <li>Member should note that ECS instructions will supercede the instructions regarding Bank details given by the members earlier.</li> </ul>				



# APPEAL TO MEMBERS

The Companies	Act' 2013 and allied	rules framed the	reunder has	prescribed	paperless	compliances	by the
companies by allo	wing service of docor	nents to sharehold	ders through e	electronic m	ode.		

Enclosed a form requesting the members to register their electronic addresses (email addresses) or any changes therein and help us to move towards a paperless regime.

Place: Kolkata Date: 24th May ,2014

- TEAR HERE -

For B & A Ltd (D. Chowdhury) Company Secretary

#### — — — — — — TEARHERE — — — —

SUBMISSION OF E - MAIL ADDRESS		
В& 113	e Company Secretary A Ltd , Park Street, 9th Floor, kata – 700016	
DPI	D/CLIENT ID	Regd.Folio No:(In case of Physical shares)
Name of Sole/First registered Shareholder		
Reg	istered Address of Shareholder	
Declaration: [select whichever is applicable by ticking $\checkmark$ ) in the circle/box]		
1. 🗌 I/We shareholder(s) of B & A Limited hereby agree to receive all communications through electronic mode.		
2. 🔲 I/We would like to register the E-mail ID with the Company.		
E-m	ail ID:	
Diag		
Place: Date:		Signature [Cole/First Holder]
Date	2.	Signature [Sole/First Holder]
Not	es:	
1.	On registration to receive communication through registered e-mail ID.	a electronic mode, all the communications will be sent to the
2.	address. Unless the e-mail ID once registered is	ny informed as and when there is any change in the e-mail changed by you by sending another communication in writing t the communications to your registered e-mail ID.